## UNITED STATES SECURITIES AND EXCHANGE COMMISSION

Washington, D.C. 20549 **FORM 10-Q** 

(Mark One)

☑ QUARTERLY REPORT PURSUANT TO SECTION 13 OR 15(d) OF THE SECURITIES EXCHANGE ACT OF 1934

For the quarterly period ended March 31, 2023

 $\Box$  Transition report pursuant to section 13 or 15(d) of the securities exchange act of 1934

For the transition period from

Commission file number: 001-34180



## STANDARD BIOTOOLS INC.

(Exact name of registrant as specified in its charter)

Delaware

State or other jurisdiction of incorporation or organization

I.R.S. Employer Identification No.

94080 Zip Code

77-0513190

2 Tower Place, Ste 2000 South San Francisco,

Address of principal executive offices

Registrant's telephone number, including area code: (650) 266-6000

Securities registered pursuant to Section 12(b) of the Act:

Title of each class

Trading Symbol(s)

Name of each exchange on which registered

Common Stock, \$0.001 par value per share LAB The Nasdaq Global Select Market

CA

Indicate by check mark whether the registrant (1) has filed all reports required to be filed by Section 13 or 15(d) of the Securities Exchange Act of 1934 during the preceding 12 months (or for such shorter period that the registrant was required to file such reports), and (2) has been subject to such filing requirements for the past 90 days. Yes 🗵 No 🗆

Indicate by check mark whether the registrant has submitted electronically every Interactive Data File required to be submitted pursuant to Rule 405 of Regulation S-T (§ 232.405 of this chapter) during the preceding 12 months (or for such shorter period that the registrant was required to submit such files). Yes  $\ oxtimes$  No  $\ \Box$ 

Indicate by check mark whether the registrant is a large accelerated filer, an accelerated filer, a smaller reporting company, or an emerging growth company. See the definitions of "large accelerated filer," "accelerated fiing ler," "smaller reporting company," and "emerging growth company" in Rule 12b-2 of the Exchange Act.

> Large accelerated filer Accelerated filer X Non-accelerated filer Smaller reporting company X Emerging growth company

If an emerging growth company, indicate by check mark if the registrant has elected not to use the extended transition period for complying with any new or revised financial accounting standards provided pursuant to Section 13(a) of the Exchange Act.  $\Box$ 

Indicate by check mark whether the registrant is a shell company (as defined in Rule 12b-2 of the Exchange Act). Yes  $\ \square$  No  $\ \boxtimes$ 

As of May 8, 2023, there were 78,384,944 shares of the registrant's common stock, \$0.001 par value per share, outstanding.

## STANDARD BIOTOOLS INC.

## TABLE OF CONTENTS

		Page
PART I.	FINANCIAL INFORMATION	
Item 1.	<u>Financial Statements (unaudited)</u>	<u>1</u>
	Condensed Consolidated Balance Sheets as of March 31, 2023 and December 31, 2022	1
	Condensed Consolidated Statements of Operations for the three months ended March 31, 2023 and 2022	<u>3</u>
	Condensed Consolidated Statements of Comprehensive Loss for the three months ended March 31, 2023 and 2022	<u>4</u>
	Condensed Consolidated Statements of Stockholders' Equity (Deficit) for the three months ended March 31, 2023 and 2022	<u>5</u>
	Condensed Consolidated Statements of Cash Flows for three months ended March 31, 2023 and 2022	<u>6</u>
	Notes to Condensed Consolidated Financial Statements:	
	1. Basis of Presentation and Organization	Z
	2. Net Loss Per Share	Z
	3. Revenue and Geographic Area	8
	4. Goodwill and Intangible Assets, net	<u>9</u>
	5. Balance Sheet Details	10
	6. Debt	<u>12</u>
	7. Leases	<u>15</u>
	8. Fair Value Of Financial Instruments	<u>16</u>
	9. Mezzanine Equity.	17
	10. Shareholders' Deficit	<u>19</u>
	11. Benefit Plans	<u>19</u>
	12. Income Taxes	<u>21</u>
	13. Segment Reporting	<u>21</u>
	14. Restructuring and Other Related Costs	22
	15. Commitments and Contingencies	<u>24</u>
Item 2.	Management's Discussion and Analysis of Financial Condition and Results of Operations	<u></u>
Item 3.	Quantitative and Qualitative Disclosures About Market Risk	<u></u>
Item 4.	Controls and Procedures	
PART II.	OTHER INFORMATION	_

Item 1.	<u>Legal Proceedings</u>	<u>36</u>
Item 1A.	Risk Factors	<u>36</u>
Item 2.	Unregistered Sales of Equity Securities and Use of Proceeds	<u>36</u>
Item 3.	Defaults Upon Senior Securities	<u>36</u>
Item 4.	Mine Safety Disclosures	<u>36</u>
Item 5.	Other Information	<u>36</u>
Item 6.	<u>Exhibits</u>	<u>37</u>
EXHIBIT LIST		<u>37</u>
<b>SIGNATURES</b>		<u>38</u>

## PART I. FINANCIAL INFORMATION

## Item 1. Financial Statements

STANDARD BIOTOOLS INC.
CONDENSED CONSOLIDATED BALANCE SHEETS
(Dollars in thousands, except per share amounts)
(Unaudited)

(Unaudited)				
		March 31,		December 31,
ASSETS		2023		2022
ASSETS Current assets:				
Cash and cash equivalents	\$	113,663	¢	81,309
Casn and casn equivaients Short-term investments	Э	40,874	Э	81,309
Accounts receivable (net of allowances of \$318 and \$592 at March 31, 2023 and December 31, 2022, respectively)		14,504		17,280
Accounts receivable (net of anowances of \$516 and \$592 at March 51, 2025 and December 51, 2022, respectively)  Inventories, net		22,513		21,473
Inventories, net		3,374		4,278
Total current assets		194,928		208.815
				,
Property and equipment, net		25,002		25,652
Operating lease right-of-use asset, net		32,974		33,883
Other lon-current assets		2,665		3,109
Developed technology, net		9,800		12,600
Goodwill		106,285		106,251
Total assets	\$	371,654	\$	390,310
LIABILITIES, MEZZANINE EQUITY AND STOCKHOLDERS' DEFICIT				
Current liabilities:				
Accounts payable	\$	0,200	\$	7,914
Accrued compensation and related benefits		8,430		9,153
Operating lease liabilities, current		3,764		3,682
Deferred revenue, current		11,636		10,792
Deferred grant income, current		3,637		3,644
Other accrued liabilities		6,878		6,175
Term loan, current		3,333		2,083
Total current liabilities		43,787		43,443
Convertible notes, net		54,733		54,615
Term loan, non-current		7,001		8,194
Deferred tax liability		1,052		1,055
Operating lease liabilities, non-current		33,151		34,081
Deferred revenue, non-current		3,828		3,816
Deferred grant income, non-current		13,452		14,359
Other non-current liabilities		550		961
Total liabilities		157,554		160,524
Commitments and contingencies (Note 15)				
Mezzanine equity:				
Redeemable preferred stock: \$0.001 par value; 256 shares authorized, issued and outstanding at March 31, 2023 and December 31, 2022; aggregate liquidation preference of \$255,559 at March 31, 2023 and December 31, 2022		311,253		311,253
Stockholders' deficit:		311,233		311,233

Preferred stock: \$0.001 par value, 9,744 shares authorized at March 31, 2023 and December 31, 2022; no shares issued and outstanding at March 31, 2023 and December 31, 2022	_	_
Common stock: \$0.001 par value, 400,000 shares authorized at March 31, 2023 and December 31, 2022; 80,324 and 79,904 shares issued at March 31, 2023 and December 31, 2022, respectively; 78,652 and 79,482 shares outstanding at March 31, 2023 and December 31, 2022, respectively	80	80
Additional paid-in capital	850,063	847,008
Accumulated other comprehensive loss	(1,328)	(1,896)
Accumulated deficit	(942,939)	(926,096)
Treasury stock at cost: 1,672 and 422 shares at March 31, 2023 and December 31, 2022, respectively	(3,029)	(563)
Total stockholders' deficit	(97,153)	(81,467)
Total liabilities, mezzanine equity and stockholders' deficit	\$ 371,654	\$ 390,310

# STANDARD BIOTOOLS INC. CONDENSED CONSOLIDATED STATEMENTS OF OPERATIONS (In thousands, except per share amounts) (Unaudited)

	Three Monti	Three Months Ended March 31,		
	2023		2022	
Revenue:				
Product revenue	\$ 17,438	\$	20,004	
Service revenue	6,88		6,144	
Other revenue	800		356	
Total revenue	25,119	7	26,504	
Costs and expenses:				
Cost of product revenue	10,200	,	12,339	
Cost of service revenue	2,79		1,928	
Research and development	6,409	1	8,865	
Selling, general and administrative	22,300	<u> </u>	30,875	
Total costs and expenses	41,71		54,007	
Loss from operations	(16,593	)	(27,503)	
Interest expense	(1,117	)	(1,030)	
Loss on forward sale of Series B Preferred Stock	_		(37,792)	
Loss on Bridge Loans	_		(10,655)	
Other income, net	1,130	ı	118	
Loss before income taxes	(16,580	)	(76,862)	
Income tax benefit (expense)	(263	)	574	
Net loss	\$ (16,843)	) \$	(76,288)	
Net loss per share, basic and diluted	\$ (0.2)	) \$	(0.99)	
Shares used in computing net loss per share, basic and diluted	79,080		77,031	

# STANDARD BIOTOOLS INC. CONDENSED CONSOLIDATED STATEMENTS OF COMPREHENSIVE LOSS (In thousands) (Unaudited)

	Three Months Ended March 31,		
	2023	20	022
Net loss	\$ (16,843)	\$	(76,288)
Other comprehensive income (loss), net of tax:			
Foreign currency translation adjustment	170		(150)
Net change in unrealized gain on investments	398		_
Other comprehensive income (loss), net of tax	568		(150)
Comprehensive loss	\$ (16,275)	\$	(76,438)

# STANDARD BIOTOOLS INC. CONDENSED CONSOLIDATED STATEMENTS OF STOCKHOLDERS' EQUITY (DEFICIT) (In thousands) (Unaudited)

	Commo	on Stock	Additional Accum.			Treasur	Total	
	Shares	Amount	Paid-in Capital	Other Comp. Loss	Accum. Deficit	Shares	Amount	Stockholders' Equity (Deficit)
Balance as of December 31, 2022	79,904	\$ 80	\$ 847,008	\$ (1,896)	\$ (926,096)	(422)	\$ (563)	\$ (81,467)
Issuance of restricted stock, net of shares withheld for taxes, and other	420	_	(93)	_	_	_	_	(93)
Stock-based compensation expense	_	_	3,148	_	_	_	_	3,148
Repurchase of common stock	_	_	_	_	_	(1,250)	(2,466)	(2,466)
Net loss	_	_	_	_	(16,843)	_	_	(16,843)
Other comprehensive income, net of tax	_	_	_	568	_	_	_	568
Balance as of March 31, 2023	80,324	\$ 80	\$ 850,063	\$ (1,328)	\$ (942,939)	(1,672)	\$ (3,029)	\$ (97,153)

	Common Stock		Additional	Accum. Additional Other		Treasury Stock	Total
	Shares	Amount	Paid-in Capital	Comp. Loss	Accum. Deficit	Shares Amount	Stockholders' Equity (Deficit)
Balance as of December 31, 2021	76,919	\$ 77	\$ 831,424	\$ (907)	\$ (735,998)	<u> </u>	<b>-</b> \$ 94,596
Issuance of restricted stock, net of shares withheld for taxes, and other	280	_	(87)	_	_		- (87)
Stock-based compensation expense	_	_	4,042	_	_		<b>-</b> 4,042
Net loss	_	_	_	_	(76,288)		(76,288)
Other comprehensive loss, net of tax	_	_	_	(150)	_		<b>—</b> (150)
Balance as of March 31, 2022	77,199	\$ 77	\$ 835,379	\$ (1,057)	\$ (812,286)	— \$ -	- \$ 22,113

# STANDARD BIOTOOLS INC. CONDENSED CONSOLIDATED STATEMENTS OF CASH FLOWS (In thousands) (Unaudited)

(Unaudited)	m w d	Three Months Ended March 31,		
	2023	2022		
Operating activities		2022		
Net loss	\$ (16,843)	\$ (76,288)		
Adjustments to reconcile net loss to net cash used in operating activities:	(10,043)	(70,200)		
Loss on forward sale of Series B Preferred Stock	_	37,792		
Loss on bridge loans	_	10,655		
Stock-based compensation expense	3,148			
Amortization of developed technology	2,800	2,968		
Depreciation and amortization	862			
Provision for excess and obsolete inventory	350	851		
Amortization of debt discounts, premiums and issuance costs	204	211		
Other non-cash items	(314)			
Changes in assets and liabilities:				
Accounts receivable, net	3,027	2,917		
Inventories, net	(1,087)	(3,558)		
Prepaid expenses and other assets	955	(38)		
Accounts payable	(1,835)			
Accrued compensation and related benefits	(754)	3,037		
Deferred revenue	804	155		
Other liabilities	198	(1,346)		
Net cash used in operating activities	(8,485)	(15,590)		
Investing activities				
Purchases of short-term investments	(6,836)	_		
Proceeds from sales and maturities of investments	51,000	_		
Purchases of property and equipment	(1,010)	(868)		
Net cash provided by (used in) investing activities	43,154	(868)		
Financing activities				
Proceeds from bridge loans	_	25,000		
Repayment of advances under revolving credit facility	_	(6,838)		
Repurchase of common stock	(2,466)	_		
Payments for taxes related to net share settlement of equity awards and other	(92)			
Net cash provided by (used in) financing activities	(2,558)	18,075		
Effect of foreign exchange rate fluctuations on cash and cash equivalents	23	(85)		
Net increase in cash, cash equivalents and restricted cash	32,134	1,532		
Cash, cash equivalents and restricted cash at beginning of period	82,324	29,467		
Cash, cash equivalents and restricted cash at end of period	\$ 114,458	\$ 30,999		
Supplemental disclosures of cash flow information				
Cash paid for interest	\$ 232	\$ 102		
Cash paid for income taxes, net of refunds	\$ 306	\$ 488		
Non-cash right-of-use assets and lease liabilities	\$ 32	\$ (133)		
Asset retirement obligations	\$ 726	\$ 722		

## STANDARD BIOTOOLS INC. NOTES TO CONDENSED CONSOLIDATED FINANCIAL STATEMENTS March 31, 2023

## 1. Basis of Presentation and Organization

#### Principles of Consolidation

The accompanying unaudited condensed consolidated financial statements of Standard Biotools Inc. (together with its wholly owned subsidiaries, Standard Biotools, the Company, we, our, or us) have been prepared in conformity with U.S. generally accepted accounting principles (U.S. GAAP). As of March 31, 2023, we had wholly owned subsidiaries in Singapore, Canada, the Netherlands, Japan, France, Italy, the United Kingdom, China, Germany and Norway. All subsidiaries, except for Singapore, use their local currency as their functional currency. The Singapore subsidiary uses the U.S. dollar as its functional currency. All intercompany transactions and balances have been eliminated in consolidation.

These interim condensed consolidated financial statements and related disclosures are unaudited, have been prepared on the same basis as the annual financial statements and, in the opinion of management, reflect all adjustments, which include only normal recurring adjustments, necessary for a fair statement of the results of operations for the periods presented.

The year-end condensed consolidated balance sheet was derived from audited financial statements but does not include all disclosures required by U.S. GAAP. The condensed consolidated results of operations for the three months ended March 31, 2023 are not necessarily indicative of results to be expected for the full year or for any other year or interim period. The accompanying condensed consolidated financial statements should be read in conjunction with the audited financial statements and the related notes for the year ended December 31, 2022 included in our Annual Report on Form 10-K, filed with the Security Exchange Commission (SEC) on March 14, 2023.

### Use of Estimates

The preparation of financial statements in accordance with U.S. GAAP requires management to make estimates and assumptions that affect the amounts reported in the condensed consolidated financial statements and accompanying notes. We base our estimates on historical experience, the current economic environment and on various other assumptions believed to be reasonable, which together form the basis for making judgments about the carrying values of assets and liabilities. We assessed certain accounting matters that generally require consideration of forecasted financial information, including the impact of geopolitical factors, including the war in Ukraine; inflation; and the possibility of a global economic recession. These accounting matters included but were not limited to inventory and related reserves; the carrying value of goodwill and other long-lived assets; and the potential outcome of uncertain tax positions that have been recognized in our consolidated financial statements or tax returns. We also use significant judgment in determining the fair value of financial instruments, including debt and equity instruments. Actual results could differ materially from these estimates and could have a material adverse effect on our condensed consolidated financial statements.

Recent Accounting Changes, Recently Adopted Accounting Guidance, and New Accounting Pronouncements

None

### 2. Net Loss Per Share

Our basic and diluted net loss per share is calculated by dividing net loss by the weighted-average number of shares of common stock outstanding for the period. Restricted share units (RSUs), performance stock awards (PSUs), and options to purchase our common stock are considered to be potentially dilutive common shares but have been excluded from the calculation of diluted net loss per share as their effect is anti-dilutive for all periods presented.

The following potentially dilutive common shares (in thousands) were excluded from the computations of diluted net loss per share for the periods presented because including them would have been anti-dilutive:

	Three Months Ended March 31,		
	2023	2022	
RSUs, PSUs, and stock options	14,624	7,988	
Bridge Loans	_	8,979	
Series B Preferred Stock	75,164	66,176	
2019 Convertible Notes	18,966	18,966	
2019 Convertible Notes potential make-whole shares	4,741	1,775	
2014 Convertible Notes	10	10	
Total	113,505	103,894	

## 3. Revenue and Geographic Area

## Disaggregation of Revenue by Product Type and Geographic Area

The following tables present our revenue based upon product type and the geographic regions of our customers' facilities (in thousands):

	Т	hree Months Ended March 31, 2	023	T	hree Months Ended March 31, 20	22
	 Proteomics	Genomics	Total	Proteomics	Genomics	Total
Instruments	\$ 4,499	\$ 1,424	\$ 5,923	\$ 4,370	\$ 3,153	\$ 7,523
Consumables	5,548	5,967	11,515	4,766	7,715	12,481
Product revenue	 10,047	7,391	17,438	9,136	10,868	20,004
Service revenue	5,153	1,728	6,881	4,394	1,750	6,144
Product and service revenue	 15,200	9,119	24,319	13,530	12,618	26,148
Other revenue	_	800	800	250	106	356
Total revenue	\$ 15,200	\$ 9,919	\$ 25,119	\$ 13,780	\$ 12,724	\$ 26,504

	Three Months Ended March 31,			
	2023	2022		
Americas	\$ 11,662	\$ 12,930		
Europe, Middle East and Africa (EMEA)	7,837	8,609		
Asia-Pacific	5,620	4,965		
Total revenue	\$ 25,119	\$ 26,504		

Revenue from customers in the United States represented \$11.2 million and \$11.8 million, or 45% of total revenue for the three months ended March 31, 2023 and 2022, respectively. Revenue from customers in China totaled \$3.4 million and \$2.8 million, or 14% and 11% of total revenue for the three months ended March 31, 2023 and 2022, respectively. Except for China, no foreign country represented more than 10% of our total revenue during the periods presented in this report.

No single customer represented more than 10% of our total revenue for the three months ended March 31, 2023 and 2022. Revenue from our five largest customers represented 22% and 21% of total revenue for the three months ended March 31, 2023 and 2022, respectively.

Refer to Note 13 for additional information on revenue by reporting segment.

#### Unfulfilled Performance Obligations

The condensed consolidated balance sheets as of March 31, 2023 and December 31, 2022 included total deferred revenue of \$15.5 million and \$14.6 million, respectively. During the three months ended March 31, 2023, \$3.6 million of the opening deferred revenue balance was recognized as revenue and \$4.5 million of net additional advance payments, primarily for instrument services contracts, were received from customers.

We expect to recognize revenue from unfulfilled performance obligations associated with service contracts that were partially completed as of March 31, 2023 in the following periods (in thousands):

Fiscal Year	Expected	d Revenue (1)
2023 remainder of the year	\$	11,157
2024		6,912
2025		3,752
Thereafter		1,904
Total	\$	23,725

(1) Expected revenue includes both billed amounts included in deferred revenue and unbilled amounts that are not reflected in our condensed consolidated financial statements and are subject to change if our customers decide to cancel or modify their contracts. Purchase orders for instrument service contracts can generally be canceled before the service period begins.

We apply the practical expedient that permits us to not disclose information about unsatisfied performance obligations for service contracts with an expected term of one year or less.

#### 4. Goodwill and Intangible Assets, net

In connection with our acquisition of DVS Sciences, Inc. in February 2014, we recorded \$104.1 million of goodwill and \$112.0 million of intangible assets associated with the acquired technology. Also, in the first quarter of 2020, we recorded \$2.2 million of goodwill and \$5.4 million of developed technology intangibles from the InstruNor AS acquisition.

Goodwill and intangible assets with indefinite lives are not subject to amortization but are tested for impairment on an annual basis during the fourth quarter or whenever events or changes in circumstances indicate the carrying amount of these assets may not be recoverable. Qualitative assessment includes assessing significant events and circumstances such as our current results, assumptions regarding our future performance, strategic initiatives and overall economic factors, including the impact of rising inflation and the possibility of a global recession, to determine the existence of potential indicators of impairment. If indicators of impairment are identified, a quantitative impairment test is performed. There have been no indicators of impairment of goodwill, long-lived assets or intangible assets during the three months ended March 31, 2023.

Intangible assets with finite lives include developed technology, patents and licenses. In the condensed consolidated balance sheets, developed technology is reported separately while patents and licenses are reported in other non-current assets. Intangible assets, net, were as follows (in thousands):

	March 31, 2023						
_		Gross Amount	Accumulated Amortization and Impairment		Net		Weighted-Average Amortization Period
Developed technology	\$	117,277	\$	(107,477)	\$	9,800	10.0 years
Patents and licenses	\$	11,247	\$	(10,837)	\$	410	7.0 years
					24 2022		
				Decembe	r 31, 2022		
	Gross Amount Accumulated Amortization			Net	Weighted-Average Amortization Period		
Developed technology	\$	117,194	\$	(104,594)	\$	12,600	10.0 years
Patents and licenses	\$	11,247	\$	(10,669)	\$	578	7.0 years

Total amortization expense of our intangible assets was \$3.0 million and \$3.1 million for the three months ended March 31, 2023 and 2022, respectively.

Based on the carrying value of intangible assets as of March 31, 2023, we expect our estimated future amortization expense to be as follows (in thousands):

Fiscal Year		Developed Technology Amortization Expense				d Licenses on Expense	Total	
2023 remainder of the year	\$	8,400	\$	403	\$ 8,8	803		
2024		1,400		7	1,4	407		
Total	\$	9,800	\$	410	\$ 10,3	210		

## 5. Balance Sheet Details

## Cash, Cash Equivalents and Restricted Cash

	March 31, 2023		December 31, 2022
Cash and cash equivalents	\$ 1	13,663	\$ 81,309
Restricted cash		795	1,015
Total cash, cash equivalents and restricted cash	\$ 1	14,458	\$ 82,324

Restricted cash is included in other non-current assets in the condensed consolidated balance sheets.

#### Inventories, net

Inventories, net consisted of the following (in thousands):

	March 31, 2023	December 31, 2022
Raw materials	\$ 16,016	\$ 16,866
Work-in-process	831	945
Finished goods	13,428	15,245
Total inventory, gross	30,275	33,056
Allowance for excess and obsolete inventory	(7,762)	(11,583)
Total inventories, net	\$ 22,513	\$ 21,473

#### Property and Equipment, net

Property and equipment, net consisted of the following (in thousands):

	M	larch 31, 2023	December 31, 2022
Laboratory and manufacturing equipment	\$	33,808	\$ 33,329
Leasehold improvements		12,491	12,234
Computer equipment and software		6,028	5,793
Office furniture and fixtures		1,712	1,713
Property and equipment, gross		54,039	53,069
Less accumulated depreciation and amortization		(30,611)	(29,029)
Construction-in-progress		1,574	1,612
Property and equipment, net	\$	25,002	\$ 25,652

### Accrued Compensation and Related Benefits

Accrued compensation and related benefits, which are included in current liabilities on the condensed consolidated balance sheets consisted of the following (in thousands):

	1	March 31, 2023	December 31, 2022
Accrued incentive compensation	\$	1,798	\$ 1,170
Accrued vacation		2,820	2,795
Accrued payroll taxes and other		1,438	1,193
Accrued severance and retention payments		595	775
Accrued restructuring		1,779	3,220
Accrued compensation and related benefits	\$	8,430	\$ 9,153

Refer to Note 14 for additional information on restructuring.

## Deferred Grant Income

In September 2020, we executed a contract with the National Institutes of Health (NIH) under their Rapid Acceleration of Diagnostics program to support the expansion of our production capacity and throughput capabilities for COVID-19 test products that use our genomics technology. Under the now-completed contract, we received \$34.0 million of funding from the NIH and used \$22.2 million for capital expenditures on expansion of production capacity. The amortization of the deferred income, which is offset against depreciation, was \$0.9 million and \$0.8 million for the three months ended March 31, 2023 and March 31, 2022, respectively. Cumulative amounts applied against depreciation expense for these assets placed in service were \$5.1 million and \$4.2 million as of March 31, 2023 and December 31, 2022, respectively, and the carrying values of these assets were \$17.1 million and \$18.0 million, respectively, as of these same dates.

The current portion of deferred grant income on our condensed consolidated balance sheets represents amounts expected to be offset against depreciation expense over the next twelve months. The non-current portion of deferred grant income includes amounts expected to be offset against depreciation expense in later periods.

The current and non-current portions of deferred grant income were as follows (in thousands):

	March 31, 2023			December 31, 2022
Deferred grant income, current	\$	3,637	\$	3,644
Deferred grant income, non-current		13,452		14,359
Total deferred grant income	\$	17,089	\$	18,003

#### 6. Debt

## 2014 Senior Convertible Notes (2014 Notes) and 2019 Senior Convertible Notes (2019 Notes)

The carrying values of the components of the 2014 Notes and 2019 Notes were as follows (in thousands):

	March 31, 2023			December 31, 2022
2.75% 2014 Notes due 2034				
Principal amount	\$	578	\$	578
Unamortized debt discount		(7)		(8)
Unamortized debt issuance cost		(2)		(2)
Net carrying value of 2014 Notes	\$	569	\$	568
5.25% 2019 Notes due 2024				
Principal amount	\$	55,000	\$	55,000
Unamortized debt issuance cost		(836)		(953)
Net carrying value of 2019 Notes	\$	54,164	\$	54,047
Net carrying value of all Notes	\$	54,733	\$	54,615

In February 2014, we closed an underwritten public offering of 2014 Notes. In 2019, the outstanding 2014 Notes were largely refinanced with the 2019 Notes, as discussed below. The effective interest rate on the 2014 Notes, reflecting the impact of debt discounts and issuance costs, is approximately 2.9% per annum. The 2014 Notes will mature on February 1, 2034, unless earlier converted, redeemed, or repurchased in accordance with the terms of the 2014 Notes. Holders may require us to repurchase all or a portion of their 2014 Notes on each of February 6, 2021, February 6, 2024 and February 6, 2029, at a repurchase price in cash equal to 100% of the principal amount of the 2014 Notes plus accrued and unpaid interest.

In November 2019, we issued \$55.0 million aggregate principal amount of 2019 Notes. Net proceeds from the 2019 Notes issuance of \$52.7 million, after deductions for commissions and other debt issuance costs were used to retire all but \$1.1 million of the aggregate principal value of the 2014 Notes then outstanding. In February 2021, holders of \$0.5 million of the 2014 Notes required us to repurchase their notes at 100% of the principal amount plus accrued and unpaid interest, leaving \$0.6 million aggregate principal outstanding at March 31, 2023.

The 2019 Notes bear interest at 5.25% per annum, payable semiannually on June 1 and December 1 of each year, beginning on June 1, 2020. The 2019 Notes will mature on December 1, 2024, unless earlier repurchased or converted pursuant to their terms. The 2019 Notes will be convertible at the option of the holder at any point prior to the close of business on the second scheduled trading day preceding the maturity date. The initial conversion rate of the 2019 Notes is 344.8276 shares of our common stock per \$1,000 principal amount of 2019 Notes (which is equivalent to an initial conversion price of approximately \$2.90 per share). The conversion rate is subject to adjustment upon the occurrence of certain specified events. Those certain specified events include voluntary conversion of the 2019 Notes prior to our exercise of the Issuer's Conversion Option or in connection with a make-whole fundamental change, entitling the holders, under certain circumstances, to a make-whole premium in the form of an increase in the conversion rate determined by reference to a make-whole table set forth in the indenture governing the 2019 Notes. The conversion rate will not be adjusted for any accrued and unpaid interest.

The 2019 Notes will also be convertible at our option upon certain conditions in accordance with the terms of the indenture governing the 2019 Notes. On or after December 1, 2022, if the volume-weighted average price of the Company's common stock has equaled or exceeded 130% of the Conversion Price then in effect for a specified number of days, we may, at our option, elect to convert the 2019 Notes in whole but not in part into shares of the Company's common stock, determined in accordance with the terms of the indenture governing the 2019 Notes.

Offering-related costs for the 2019 Notes were capitalized as debt issuance costs and are recorded as an offset to the carrying value of the 2019 Notes. The effective rate on the 2019 Notes is 6.2% per annum.

## Revolving Credit Facility and Term Loan Facility, net

#### Revolvina Credit Facility

On August 2, 2018, we entered into a revolving credit facility with Silicon Valley Bank (SVB) (as amended, the Revolving Credit Facility) in an aggregate principal amount of up to the lesser of (i) \$15.0 million or (ii) the sum of (a) 85% of our eligible receivables and (b) 50% of our eligible inventory, in each case, subject to certain limitations (Borrowing Base), provided that the amount of eligible inventory that may be counted towards the Borrowing Base shall be subject to a cap as set forth in the Revolving Credit Facility.

On August 2, 2021, we amended our Revolving Credit Facility to extend the maturity date to August 2, 2023 and to provide for a new \$10.0 million Term Loan Facility (the Term Loan Facility and, together with the Revolving Credit Facility, the Credit Facility). The Credit Facility is collateralized by substantially all our property, other than intellectual property. The Credit Facility also includes a financial covenant that requires us to maintain a minimum Adjusted Quick Ratio of at least 1.25 to 1.00 and a liquidity requirement of greater than \$20 million, which are both defined in the Credit Facility.

The interest rate on advances made under the Revolving Credit Facility is the greater of (i) prime rate plus 0.50% or (ii) 5.25% per annum. Interest on any outstanding advances is due and payable monthly and the principal balance is due at maturity, though loans can be prepaid at any time without penalty. Fees for the Revolving Credit Facility include an annual commitment fee of \$112,500 and a quarterly unused line fee based on the Borrowing Base. As of March 31, 2023, there were no borrowings under the Revolving Credit Facility and the total amount available was \$7.1 million.

On March 10, 2023, SVB was closed by the California Department of Financial Protection and Innovation, and the Federal Deposit Insurance Corporation was appointed as receiver. On March 27, 2023, First Citizens Bank & Trust Company (First Citizens Bank) assumed all of SVB's deposits and loans. SVB now operates as a division of First Citizens Bank.

#### Term Loan Facility, net

As of March 31, 2023, the Term Loan Facility was fully drawn and the carrying value of the loan was \$10.3 million. The interest rate on the Term Loan Facility is the greater of 4.0% per annum or a floating per annum rate equal to the prime rate plus 0.75%. Interest on any outstanding term loan advances is due and payable monthly. In addition to the monthly interest payments, a final payment equal to 6.5% of the original principal amount of each advance is due the earlier of the maturity date or the date the advance is repaid. Principal balances are required to be repaid in 24 equal installments beginning on August 1, 2023. The effective interest rate on the Term Loan Facility, reflecting the impact of debt issuance costs, the end-of-term fee and expected timing of principal repayment, was 8.4% per annum as of March 31, 2023.

The stated maturity of the Term Loan Facility is July 1, 2025. However, if the principal amount of our convertible debt exceeds \$0.6 million as of June 1, 2024 or if the maturity date of our 2019 Notes has not been extended beyond January 1, 2026 by June 1, 2024, then the maturity date of the Term Loan Facility will be June 1, 2024.

The carrying value of our term loan was as follows (in thousands):

	M	Iarch 31, 2023	December 31, 2022
Term Loan Facility			
Principal amount	\$	10,000	\$ 10,000
End-of-term fee accretion		350	296
Unamortized debt issuance cost		(16)	(19)
Net carrying value of term loan		10,334	10,277
Less: term loan, current		3,333	2,083
Term loan, non-current	\$	7,001	\$ 8,194

#### Bridge Loans

On January 23, 2022, we entered into separate loan agreements (the Bridge Loan Agreements) with Casdin Private Growth Equity Fund II, L.P. and Casdin Partners Master Fund, L.P. (collectively, Casdin) and Viking Global Opportunities Illiquid Investments Sub-Master LP and Viking Global Opportunities Drawdown (Aggregator) LP (collectively, Viking). Under the Bridge Loan Agreements, Casdin and Viking (collectively the Lenders) each provided to the Company a \$12.5 million term

loan (collectively, the Bridge Loans). The Bridge Loans were fully drawn on January 24, 2022, and automatically converted into Series B Preferred Stock upon the subsequent closing of the Private Placement, as more fully discussed below in Note 9.

Prior to their conversion, the Bridge Loans bore interest at (i) a rate of 10% per annum from the effective date of the Bridge Loan Agreements to February 28, 2022, and (ii) a rate of 12% per annum from March 1, 2022 to the closing of the Private Placement on April 4, 2022.

Applying the guidance in ASC 825 Financial Instruments, we elected to record the Bridge Loans at their fair value. We employed a probability-weighted expected return method in our valuation analysis of the Bridge Loans. The \$10.7 million change in fair value of the Bridge Loans from \$25.0 million at inception to \$35.7 million as of March 31, 2022, including the portion attributable to accrued interest, was reflected as a non-operating unrealized loss on the Bridge Loans in the accompanying condensed consolidated statements of operations. The loss was primarily due to the increase in our common stock price from \$2.84 per share at inception of the Bridge Loans to \$3.59 per share on March 31, 2022. Upon conversion as of April 4, 2022, the change in the fair value from inception was \$13.7 million and the carrying value of the Bridge Loans of \$38.7 million was reclassified to Series B Redeemable Preferred Stock.

## 7. Leases

We have operating leases for buildings, equipment and vehicles. Existing leases have remaining terms ranging from less than one year to seven years. Some leases contain options to extend the lease, usually for up to five years, along with termination options.

In August 2022, we entered into an agreement to sublease approximately 25% of our corporate headquarters space in South San Francisco, California for a period of 39 months. We expect to recognize \$4.7 million of sublease income over the lease term that commenced in October 2022.

On February 28, 2023, we signed a second agreement to sublease an additional 25% of our corporate headquarters for a period of 77 months. We expect to recognize additional sublease income of \$9.1 million over the lease term, commencing on December 1, 2023.

Sublease income is reported in the condensed consolidated statements of operations as a reduction in selling, general and administrative expenses.

Supplemental balance sheet information related to our leases was as follows (dollars in thousands):

	March 31, 2023	December 31, 2022
Operating lease right-of-use buildings	\$ 43,311	\$ 43,500
Operating lease right-of-use equipment	_	65
Operating lease right-of-use vehicles	 617	 749
Total operating lease right-of-use assets, gross	43,928	44,314
Accumulated amortization	 (10,954)	(10,431)
Total operating lease right-of-use assets, net	\$ 32,974	\$ 33,883
Operating lease liabilities, current	\$ 3,764	\$ 3,682
Operating lease liabilities, non-current	 33,151	34,081
Total operating lease liabilities	\$ 36,915	\$ 37,763
Weighted-average remaining lease term (in years)	6.6	6.8
Weighted-average discount rate per annum	11.8 %	11.8 %

## 8. Fair Value of Financial Instruments

## Cash, Cash Equivalents, and Short-Term Investments

The following tables summarize our cash, cash equivalents, restricted cash, and available-for-sale securities by significant investment category within the fair value hierarchy (in thousands):

	March 31, 2023										
	Amortized Cost	Gros	s Unrealized Loss		Fair Value	Cash and Cash Equivalents		Short-Term Marketable Securities	С	ash- Restricted	
Assets:											
Level I:											
Cash-unrestricted	\$ 17,04	1 \$	_	\$	17,041	\$ 17,041	\$	_	\$	_	
Cash-restricted	79	5	_		795	_		_		795	
Total cash	\$ 17,83	6 \$	_	\$	17,836	\$ 17,041	\$	_	\$	795	
Available-for-sale:											
Money market funds	\$ 96,62	2 \$	_	\$	96,622	\$ 96,622	\$	_	\$	_	
U.S. treasury securities	40,97	В	(104)		40,874	_		40,874		_	
Total available for sale	137,60	0	(104)		137,496	96,622		40,874		_	
Total	\$ 155,43	6 \$	(104)	\$	155,332	\$ 113,663	\$	40,874	\$	795	

	December 31, 2022										
	Ame	ortized Cost	Gro	ss Unrealized Loss		Fair Value	Cash and Cash Equivalents	S	Short-Term Marketable Securities		Cash- Restricted
Assets:											
Level I:											
Cash-unrestricted	\$	27,415	\$	_	\$	27,415	\$ 27,415	\$	_	\$	_
Cash-restricted		1,015		_		1,015	_		_		1,015
Total cash	\$	28,430	\$	_	\$	28,430	\$ 27,415	\$	_	\$	1,015
Available-for-sale:											
Money market funds	\$	53,894	\$	_	\$	53,894	\$ 53,894	\$	_	\$	_
U.S. treasury securities		84,977		(502)		84,475	_		84,475		_
Total available for sale	\$	138,871	\$	(502)	\$	138,369	\$ 53,894	\$	84,475	\$	_
Total	\$	167,301	\$	(502)	\$	166,799	\$ 81,309	\$	84,475	\$	1,015

There were no transfers between Level I and II measurements and no changes in the valuation techniques used during the three months ended March 31, 2023. The money market and U.S. treasury investments mature on or before July 6, 2023.

#### Debt

The 2014 Notes and 2019 Notes are not regularly traded. The estimated fair values for these securities represent Level III valuations since a fair value for these securities cannot be determined by using readily observable inputs or measures, such as market prices. Fair values were estimated using pricing models and risk-adjusted value ranges.

The estimated fair value of the Term Loan Facility also represents a Level III valuation since the value cannot be determined by using readily observable inputs or measures, such as market prices. The fair value of our Term Loan Facility was estimated using a discounted cash flow model and current market interest rate data for similar loans.

Advances under the Revolving Credit Facility typically have short repayment periods and their carrying values approximate their fair values due to their short-term duration. The Company had no advances under the Revolving Credit Facility as of March 31, 2023 or December 31, 2022.

The following table summarizes the par value, carrying value and estimated fair value of our debt (in thousands):

	March 31, 2023				December 31, 2022						
	Par Value		Carrying Value		Fair Value	_	Par Value		Carrying Value		Fair Value
Convertible Notes:											
2014 Notes	\$ 578	\$	569	\$	517	\$	578	\$	568	\$	498
2019 Notes	55,000		54,164		55,869		55,000		54,047		48,408
Total Notes	\$ 55,578	\$	54,733	\$	56,386	\$	55,578	\$	54,615	\$	48,906
Term Loan Facility, Net	\$ 10,000	\$	10,334	\$	10,055	\$	10,000	\$	10,277	\$	9,820
Total debt	\$ 65,578	\$	65,067	\$	66,441	\$	65,578	\$	64,892	\$	58,726

#### 9. Mezzanine Equity

#### Series B Redeemable Preferred Stock

On January 23, 2022, we entered into the Bridge Loan Agreements, as more fully discussed in Note 6. Also, on that date, we entered into separate Series B Convertible Preferred Stock Purchase Agreements (the Purchase Agreements) with the Lenders. Under the terms and conditions of the Purchase Agreements, we issued and sold an aggregate of \$225 million of convertible preferred stock, consisting of: (i) 112,500 shares of the Company's Series B-1 Convertible Preferred Stock, par value \$0.001 per share; and (ii) 112,500 shares of the Company's Series B-2 Convertible Preferred Stock, par value \$0.001 per share; and (ii) 112,500 shares of the Company's Series B-2 Convertible Preferred Stock, par value \$0.001 per share; and (ii) 112,500 shares of the Company's Series B-2 Convertible Preferred Stock, par value \$0.001 per share; and (ii) 112,500 shares of the Company's Series B-1 Preferred Stock, par value \$0.001 per share; and (ii) 112,500 shares of the Company's Series B-1 Preferred Stock, par value \$0.001 per share; and (ii) 112,500 shares of Series B Preferred Stock, and together with the Series B-1 Preferred Stock, par value \$0.001 per share; and (ii) 112,500 shares of Series B-1 Preferred Stock, par value \$0.001 per share; and (ii) 112,500 shares of Series B-1 Preferred Stock, par value \$0.001 per share; and (ii) 112,500 shares of Series B-1 Preferred Stock, par value \$0.001 per share; and (ii) 112,500 shares of Series B-1 Preferred Stock, par value \$0.001 per share; and (ii) 112,500 shares of Series B-1 Preferred Stock, par value \$0.001 per share; and (ii) 112,500 shares of Series B-1 Preferred Stock, par value \$0.001 per share; and (ii) 112,500 shares of Series B-1 Preferred Stock, par value \$0.001 per share; and (ii) 112,500 shares of Series B-1 Preferred Stock par value \$0.001 per share; and (ii) 112,500 shares of Series B-1 Preferred Stock par value \$0.001 per share; and (ii) 112,500 shares of Series B-1 Preferred Stock par value \$0.001 per share; and (ii) 112,500 shares of Series B-1 Preferred Stock par value

The Purchase Agreements were accounted for as forward sales contracts at fair value in accordance with ASC 480 Distinguishing Liabilities from Equities because the Series B Preferred Stock included certain contingent redemption features that created an obligation for the Company to repurchase its shares. The fair value of the payable portion of the forward sales contracts was determined using a Monte Carlo Simulation, which relies on significant assumptions regarding the estimated yield and term of the Series B Preferred Stock.

The fair value of the 225,000 shares of Series B Preferred Stock was determined to be \$262.8 million as of March 31, 2022 and \$285.1 million on the Closing Date. The \$37.8 million and \$60.1 million increase in the fair value of the Series B Preferred Stock from the date of the Purchase Agreements to March 31, 2022 and the Closing Date, respectively, was primarily due to the increase in our common stock price during the same period and the various conversion rights and key provisions discussed below. The increase in fair value was included as a non-operating loss on the forward sale of Series B Preferred Stock on the condensed consolidated statements of operations.

Preferred stock is classified as debt, equity or mezzanine equity based on its redemption features. Preferred stock with redemption features outside of the control of the issuer, such as contingent redemption features, is classified as mezzanine equity. We recorded the Series B Preferred Stock as mezzanine equity at its fair value upon issuance, net of any issuance costs, on the condensed consolidated balance sheets because it had features, such as change of control and liquidation preference, which are outside of the Company's control. Subsequent adjustment of the amount presented within mezzanine equity to its redemption amount is unnecessary as it is not probable that the instrument will become redemption.

Upon closing, the value of the Bridge Loans and the Purchase Agreements, discussed in detail above, were reclassified and included in the carrying value of the Series B Redeemable Preferred Stock. The carrying value of the Series B Redeemable Preferred Stock as of April 4, 2022 was \$311.3 million.

The components of the carrying value of the Series B Preferred Stock as of March 31, 2023 and December 31, 2022 were as follows (in thousands):

Proceeds from Purchase Agreements	\$ 225,000
Proceeds from Bridge Loans	25,000
Change in fair value of Forward Purchase Agreements	60,081
Change in the fair value of Bridge Loans	13,719
Less equity issuance costs	(12,547)
Total Series B Redeemable Preferred Stock	\$ 311,253

The Series B Preferred Stock ranks senior to our common stock with respect to dividend rights, redemption rights and rights on the distribution of assets on any voluntary or involuntary liquidation, dissolution or winding up of the affairs of the Company. The holders of Series B Preferred Stock are entitled to participate in all dividends declared on our common stock on an as-converted basis. The Series B Preferred Stock contains several conversion rights, redemption features and other key provisions described below.

#### Holder Voluntary Conversion Rights

The Series B Preferred Stock is convertible at the option of the holders at any time into a number of shares of common stock equal to the Conversion Rate, which is initially 294.1176 shares of common stock per share of Series B Preferred Stock, in each case subject to certain adjustments and certain limitations on conversion.

#### Issuer Call Provision

At any time after the fifth anniversary of the Closing Date of the Private Placement, if the last reported sale price of the Company's common stock is greater than 250% of the Conversion Price as of such time for at least 20 consecutive trading days, we may elect to convert all the outstanding shares of Series B Preferred Stock into shares of common stock.

#### Issuer Redemption Provision

After the seventh anniversary of the Closing Date of the Private Placement, subject to certain conditions, we may, at our option, redeem the outstanding shares of Series B Preferred Stock at a redemption price per share of Series B Preferred Stock, payable in cash, equal to the amount that must be paid by the Company in a corporate liquidation (the Liquidation Preference).

#### Change of Control Provisions

If we undergo certain change of control transactions, each holder of outstanding shares of Series B Preferred Stock will have the option, subject to the holder's right to convert all or a portion of the shares of Series B Preferred Stock held by such holder into common stock, to require us to purchase all or a portion of such holder's outstanding shares of Series B Preferred Stock that have not been converted into common stock at a purchase price per share of Series B Preferred Stock, payable in cash, equal to the greater of (A) the Liquidation Preference of such share of Series B Preferred Stock, and (B) the amount of cash and/or other assets that such holder would have been entitled to receive if such holder had converted such share of Series B Preferred Stock into common stock immediately prior to the change of control transaction (Change of Control Put).

In the event of a change of control in which we are not expected to be the surviving corporation or our common stock will no longer be listed on a U.S. national securities exchange, we will have a right to redeem, subject to the holder's right to convert into common stock prior to such redemption, all of such holder's shares of Series B Preferred Stock, or if a holder exercises the Change of Control Put in part, the remainder of such holder's shares of Series B Preferred Stock, at a redemption price per share payable in cash, equal to the greater of (A) the Liquidation Preference of such share of Series B Preferred Stock, and (B) the amount of cash and/or other assets that the holder would have received if such holder had converted such share of Series B Preferred Stock into common stock immediately prior to the change of control transaction.

#### Liquidation Right

In the event of any voluntary or involuntary liquidation, dissolution or winding up of the affairs of the Company, the Series B Preferred Stock has a liquidation preference equal to the greater of (i) the Liquidation Preference (currently \$3.40) and (ii) the amount per share of Series B Preferred Stock that such holder would have received had all holders of Series B Preferred Stock, immediately prior to such voluntary or involuntary liquidation, dissolution or winding up of the affairs of the Company, converted all shares of Series B Preferred Stock into common stock (without regard to any limitations on conversion contained therein).

#### 10. Shareholders' Deficit

#### Stock Repurchase Program

On November 23, 2022, our board of directors authorized the repurchase of up to \$20.0 million in shares of the Company's common stock in the open market or in negotiated transactions through December 31, 2023. We repurchased a total of 1,250,484 shares of common stock under the program at a cost of \$2.5 million, excluding commission fees, for an average of \$1.97 per share for the three months ended March 31, 2023. Cumulative repurchases under the program amount to 1,672,793 shares at a total cost of \$3.0 million. The Company had a remaining authorization to repurchase up to approximately \$17.0 million in shares under this program as of March 31, 2023. Repurchases may be suspended or discontinued at any time at the Company's discretion.

## Private Placement

In connection with the closing of the Private Placement, our stockholders approved on April 1, 2022, an increase in the number of shares of common stock, par value \$0.001 per share, that we are authorized to issue from 200.0 million shares to 400.0 million shares. Also, we adopted the 2022 Inducement Equity Incentive Plan (the 2022 Inducement Plan) with an initial reserve for issuance of approximately 9.5 million shares.

The Series B Preferred Stock issued in connection with the Private Placement contains several rights and other key provisions that may result in the conversion of the Series B Preferred Stock to our common stock, as more fully discussed in Note 9.

#### Common Shares Deserved

As of March 31, 2023, we had reserved shares of common stock for future issuance under equity compensation plans as follows (in thousands):

		Release Of Restricted Stock and	
	Securities To Be Issued Upon Exercise Of Options	Performance Share Units at Maximum	Number Of Remaining Securities Available For Future Issuance
2022 Inducement Equity Incentive Plan	6,795	1,496	1,146
2011 Equity Incentive Plan	1,152	5,170	3,549
2017 Inducement Award Plan	59	3	_
DVS Sciences Inc. 2010 Equity Incentive Plan	1	_	_
2017 Employee Stock Purchase Plan	_	_	2,050
	8,007	6,669	6,745

Securities To Be Issued Unon

Included in the securities to be issued upon release of RSUs and PSUs are the maximum number of shares that could be issued for PSU awards, which can vest at 0%-200% of the number of awards granted.

#### 11. Benefit Plans

## Plans

Our board of directors sets the terms, conditions, and restrictions related to our 2017 Employee Stock Purchase Plan (ESPP) and the grant of stock options, RSUs and PSUs under our stock-based incentive plans. Our board of directors determines the number of awards to grant and sets the vesting criteria.

In general, RSUs vest on a quarterly basis over a period of four years from the date of grant at a rate of 25% on the first anniversary of the grant date and ratably each quarter over the remaining 12 quarters, or ratably over 16 quarters, subject to the employees' continued employment. We may grant RSUs with different vesting terms from time to time.

Stock options granted under our 2022 Inducement Plan and 2011 Equity Incentive Plan (the 2011 Plan) have a term of no more than ten years from the date of grant and an exercise price of at least 100% of the fair market value of the underlying common stock on the date of grant. Generally, options vest at a rate of either 25% on the first anniversary of the option grant date and ratably each month over the remaining period of 36 months, or ratably each month over 48 months. We may grant options with different vesting terms from time to time.

For PSUs, our board of directors sets the performance objectives and other vesting provisions in determining the number of shares or value of performance units and performance shares that will be paid out. Such payouts will be a function of the extent to which performance objectives or other vesting provisions have been achieved.

#### 2011 Equity Incentive Plan

In January 2011, our board of directors adopted the 2011 Plan under which incentive stock options, non-statutory stock options, RSUs, stock appreciation rights, PSUs and performance shares may be granted to our employees, directors, and consultants. In April 2019, our board of directors authorized, and in June 2019, our stockholders approved an amendment and restatement of the 2011 Plan to make various changes, including increasing the number of shares reserved for issuance by approximately 5.0 million shares and extending the term of the 2011 Plan until April 2029. In May 2020, our board of directors authorized, and in June 2020, our stockholders approved, an increase of 1.4 million shares reserved for issuance under the 2011 Plan. In April 2021, our board of directors authorized, and in May 2021, our stockholders approved, an additional increase of 4.1 million shares reserved for issuance under the 2011 Plan.

#### 2017 ESPP

Our ESPP offers U.S. and some non-U.S. employees the right to purchase shares of our common stock. Our ESPP program has a six-month offering period, with a new period commencing on the first trading day on or after May 31 and November 30 of each year. Employees are eligible to participate through payroll deductions of up to 10% of their compensation. Employee stock purchases under this plan are limited to \$25,000 for any calendar year. Shares are sold to employees under the ESPP for 85% of the lower of the fair market value of a share of our common stock on the first day of the offering period or the last day of the offering period.

## 2022 Inducement Equity Incentive Plan

As discussed in Note 10, we adopted the 2022 Inducement Plan in April 2022 and reserved 9.5 million shares of common stock for the issuance of equity-based awards, including non-statutory stock options, RSUs, restricted stock, stock appreciation rights, performance shares and PSUs. In accordance with Nasdaq listing rules, equity awards issued under the 2022 Inducement Plan are restricted to individuals who are not already employees or directors of the Company. The terms and conditions of the 2022 Inducement Plan are substantially similar to those of the 2011 Plan.

#### Plan Activity

Activity under the various plans was as follows:

## Restricted Stock Units

	(in 000s)	Grant Date Fair Value per Unit
Balance at December 31, 2022	7,120	\$ 2.58
RSU granted	269	\$ 2.06
RSU released	(475)	\$ 2.91
RSU forfeited	(349)	\$ 2.19
Balance at March 31, 2023	6,565	\$ 2.56

mber of Units

As of March 31, 2023, the unrecognized compensation costs related to outstanding unvested RSUs under our equity incentive plans were \$13.5 million. We expect to recognize those costs over a weighted average period of 2.7 years.

#### Stock Options

	Number of Options (in 000s)	Weighted-Average Exercise Price per Option	Weighted- Average Remaining Contractual Life (in Years)	Aggregate Intrinsic Value <sup>(1)</sup> in (000s)	
Balance at December 31, 2022	7,882	\$ 4.43	7.9	\$	_
Options granted	947	\$ 2.05		\$	_
Options forfeited	(822)	\$ 6.72		\$	_
Balance at March 31, 2023	8,007	\$ 3.92	8.9	\$	28
Vested at March 31, 2023	741	\$ 5.92	6.2	\$	19
Unvested awards at March 31, 2023	7,266	\$ 3.71	9.1	\$	9

<sup>(1)</sup> Aggregate intrinsic value as of March 31, 2023 was calculated as the difference between the closing price per share of our common stock on the last trading day of March, which was \$1.95, and the exercise price of the options, multiplied by the number of in-the-money options.

As of March 31, 2023, the unrecognized compensation costs related to outstanding unvested options under our equity incentive plans were \$14.2 million. We expect to recognize those costs over a weighted average period of 3.3 years.

#### Performance-based Awards

We have granted PSUs to certain executive officers and senior level employees. The number of PSUs ultimately earned under these awards is calculated by comparing the Total Shareholder Return (TSR) of our common stock over the applicable three-year period against the TSR of a defined group of peer companies. The Company's relative performance against its peer group determines the payout, which can range from 0% to 200% of the base awards

Activity under the TSR-based PSUs was as follows:

	Number of Units (in 000s)	Weighted-Average Grant Date Fair Value per Unit
Balance at December 31, 2022	453	\$ 4.81
Performance adjustment for 2020 awards	(401)	\$ 4.19
Balance at March 31, 2023	52	\$ 9.60

As of March 31, 2023, the unrecognized compensation costs related to these awards were \$0.2 million. We expect to recognize those costs over a weighted average period of 0.8 years.

## Stock-based Compensation Expense

Total stock-based compensation expense recognized was as follows (in thousands):

	Three Months Ended March 31,			
	2023		2022	
RSUs, stock options and PSUs	\$ 3,060	\$	3,942	
Employee stock purchase plan	88		100	
Total stock-based compensation	\$ 3,148	\$	4,042	

## 12. Income Taxes

Our quarterly provision for income taxes is based on an estimated annual effective income tax rate. Our quarterly provision for income taxes also includes discrete items, such as changes in valuation allowances or adjustments upon finalization of tax returns as well as infrequently occurring items, if any, such as the effects of changes in tax laws or rates, in the interim period in which they occur.

We recorded an income tax expense of \$0.3 million in the three months ended March 31, 2023 and an income tax benefit of \$0.6 million for the three months ended March 31, 2022. The increase in our tax provision reflects the effect of our foreign operations, which reported pre-tax income in the first quarter of 2023 and pre-tax loss in the first quarter of 2022. The effective tax rate (benefit) was 1.6% in the three months ended March 31, 2023 compared to (0.7%) in the three months ended March 31, 2022. The Company's effective tax rates for both periods differ from the 21% U.S. Federal statutory tax rate primarily due to valuation allowances recorded against deferred tax assets on domestic losses and the tax rate differences between the U.S. and foreign countries.

Our tax positions are subject to audits by multiple tax jurisdictions. We believe that we have provided adequate reserves for uncertain tax positions for all tax years still open for assessment. For the three months ended March 31, 2023 and 2022, we did not recognize any material interest or penalties related to uncertain tax positions.

#### 13. Segment Reporting

In the third quarter of 2022, our Chief Executive Officer (CEO), who is our Chief Operating Decision Maker (CODM), instituted the practice of evaluating operating performance and making resource allocation decisions using two reportable segments: proteomics and genomics (also known as mass cytometry and microfluidics, respectively). Each segment is identified by its unique portfolio of products. Proteomics includes our instruments, consumables, software, and services based upon technologies used in the identification of genes (DNA, RNA) and their functions.

We determine each segment's loss from operations by subtracting direct expenses, including cost of product and service revenues, research and development expense, and sales and marketing expenses, from revenues. Amortization, depreciation, and restructuring expenses are included in each segment's operating expenses. Corporate costs, including general and administrative expenses for functions shared by both operating segments such as executive management, human resources, and finance, along with interest and taxes, are excluded from each segment's results, which is consistent with how our CODM evaluates segment performance.

We do not prepare or report segmented balance sheet information as our CODM does not use the information to assess segment operating performance. The segments adhere to the same accounting policies that the Company adheres to as a whole. Segment reporting for historical periods has been included in this report to ensure comparability with the current year.

Our business segment information was as follows (in thousands):

Th	Three Months Ended March 31,		
2023		2022	
	, ,		
\$	15,200 \$	13,780	
	9,919	12,724	
\$	25,119 \$	26,504	
		·	
\$	(5,673) \$	(5,350)	
	(230)	(5,482)	
	(10,690)	(16,671)	
\$	(16,593) \$	(27,503)	

## 14. Restructuring and Other Related Costs

In August 2022, we announced a restructuring plan, including a reduction in force, to improve operational efficiency, achieve cost savings and align our Company's workforce to the future needs of the business. In addition to the reduction in force, we are reducing leased office space, optimizing our manufacturing footprint, and streamlining support functions. We are employing a more disciplined cost management culture throughout our organization, investing in training, and plan to take advantage of more advanced technologies including upgrading our enterprise resource planning (ERP) system.

We record restructuring and other related costs as incurred. These items are classified within cost of product and service revenue, R&D expenses, and selling, general and administrative expenses in our condensed consolidated statements of operations. We recognized \$0.3 million of restructuring expense and \$0.1 million of other related costs for the three months ended March 31, 2023.

We expect to complete all restructuring actions by the end of 2023 and to incur additional charges up to \$2.0 million related primarily to employee severance and facility exit costs for the remainder of 2023. These estimates are subject to a number of assumptions, and actual results may differ.

A summary of the changes in our restructuring and other related liabilities for the three months ended March 31, 2023 was as follows (in thousands):

	Balance at December 31, 2022	Three Months End	Balance at March 31, 2023		
	Liabilities	Charges	Charges Payments		
Restructuring:					
Severance and employee-related benefits	\$ 3,220	\$ 294	\$ (1,735)	\$ 1,779	
Other related costs:					
Legal and consulting expenses	19	63	(44)	38	
Total	\$ 3,239	\$ 357	\$ (1,779)	\$ 1,817	

(1) Restructuring liabilities are recorded in accrued compensation and related benefits on the condensed consolidated balance sheets. Liabilities related to other related costs are recorded in other accrued liabilities on the condensed consolidated balance sheets.

Restructuring and other related costs were classified in the condensed consolidated statements of operations as follows (in thousands):

	Three Month	Three Months Ended March 31,	
		2023	
Restructuring:			
Cost of product and service	\$	213	
Research and development		(76)	
Selling, general and administrative		157	
Total restructuring		294	
Other related costs:			
Selling, general and administrative		63	
Total other related costs		63	
Total restructuring and other related costs	\$	357	

 $The \ Company's \ restructuring \ and \ other \ related \ costs \ by \ segment \ and \ corporate \ were \ as \ follows \ (in \ thousands):$ 

	Three Months Ended March 31	
	2023	3
Restructuring:		
Proteomics	\$	225
Genomics		69
Total restructuring		294
Other related costs:		
Corporate		63
Total other related costs		63
Total restructuring and other related costs	\$	357

## 15. Commitments and Contingencies

## Indemnification

From time to time, we have entered into indemnification provisions under certain of our agreements in the ordinary course of business, typically with business partners, customers, and suppliers. Pursuant to these agreements, we may indemnify, hold harmless, and agree to reimburse the indemnified parties on a case-by-case basis for losses suffered or incurred by the indemnified parties in connection with any patent or other intellectual property infringement claim by any third party with respect to our products. The term of these indemnification provisions is generally perpetual from the time of the execution of the agreement. The maximum potential amount of future payments we could be required to make under these indemnification provisions is typically not limited to a specific amount. In addition, we have entered into indemnification agreements with our officers, directors, and certain other employees. With certain exceptions, these agreements provide for indemnification for related expenses including, among others, attorneys' fees, judgments, fines and settlement amounts incurred by any of these individuals in any action or proceeding.

## Contingencies

In September 2020, a putative class action complaint alleging violations of the federal securities laws was filed against the Company (also naming our Chief Financial Officer and our former Chief Executive Officer as defendants) in the U.S. District Court for the Northern District of California (Reena Saintjermain, et al. v. Fluidigm Corporation, et al). On February 14, 2022, the Court granted defendants' motion to dismiss the second amended complaint with prejudice. On March 15, 2022, the lead plaintiff filed a notice of appeal of the District Court's decision. Following a hearing before the Ninth Circuit Court of Appeals, the dismissal was affirmed on February 21, 2023.

From time to time, we may be subject to various legal proceedings and claims arising in the ordinary course of business. These include disputes and lawsuits related to intellectual property, mergers and acquisitions, licensing, contract law, tax, regulatory, distribution arrangements, employee relations and other matters. Periodically, we review the status of each matter and assess its potential financial exposure. If the potential loss from any claim or legal proceeding is considered probable and a range of possible loss can be estimated, we accrue a liability for the estimated loss. We have not recorded any such liabilities in any of the periods presented. Legal proceedings are subject to uncertainties, and the outcomes are difficult to predict. Because of such uncertainties, accruals are based only on the best information available at the time. As additional information becomes available, we continue to reassess the potential liability related to pending claims and litigation and may revise estimates.

## Item 2. Management's Discussion and Analysis of Financial Condition and Results of Operations

The following Management's Discussion and Analysis of Financial Condition and Results of Operations (MD&A) is intended to help the reader understand the results of operations and financial condition of Standard BioTools Inc. MD&A is provided as a supplement to, and should be read together with, our condensed consolidated financial statements and the notes to those statements included elsewhere in this Form 10-Q. This Form 10-Q contains forward-looking statements within the meaning of Section 27A of the Securities Act of 1934, as amended (the Exchange Act), that are based on our management's beliefs and assumptions and on information currently available to our management. The forward-looking statements are contained principally in the section titled "Risk Factors" and this Management's Discussion and Analysis of Financial Condition and Results of Operations. Forward-looking statements include information concerning our possible or assumed future cash flow, revenue, sources of revenue and results of operations, cost of product revenue and product margin, operating and other income and expenses, unit sales and the selling prices of our products, business strategies and strategic priorities, changes in commercial and strategic focus, restructuring plan, reduction-in-force and real estate footprint reduction plans, microfluidics research and development and marketing investment reduction plans, other cost reduction initiatives, operating discipline improvement plans, implementation of Standard BioTools Business Systems, expected costs and cost savings associated with such plans and initiatives, future product offerings, financing plans, capital allocation plans, expansion of our business, merger and acquisition opportunities, competitive position, industry environment, potential growth opportunities and drivers, market growth expectations, and the effects of competition and public health crises on our business, the global supply chain, and our customers, suppliers, and other business partners. Forward-looking statem

Forward-looking statements involve known and unknown risks, uncertainties, and other factors that may cause our actual results, performance, or achievements to be materially different from any future results, performance, or achievements expressed or implied by the forward-looking statements. We discuss these risks in greater detail in Part II, Item 1A, "Risk Factors," in our Annual Report on Form 10-K filed with the Securities and Exchange Commission (SEC). Given these uncertainties, you should not place undue reliance on these forward-looking statements. Also, forward-looking statements represent our management's beliefs and assumptions only as of the date of this Form 10-Q.

Except as required by law, we assume no obligation to update these forward-looking statements, or to update the reasons actual results could differ materially from those anticipated in these forward-looking statements, even if new information becomes available in the future. You should read this Form 10-Q completely and with the understanding that our actual future results may be materially different from what we expect.

Standard BioTools, the Standard BioTools logo, Fluidigm®, the Fluidigm logo, 48.Atlas™, Access Array™, Advanta™, Advanta EASE™, Atlas™, Biomark™, "Bringing new insights to life™M, C1™, Callisto™, Cell-ID™, CyTOF®, CyTOF XT™, the CyTOF XT logo, D3™, Delta Gene™, Digital Array™, Dynamic Array™, EPI™, EQ™, FCI™, Flex Six™, Flow Conductor™, FluiDesign™, Helios™, High-Precision 96.96 Genotyping™, HTI™, Hyperion™, Script Builder™, Script Hub™, Script Hub™, Singular™, SNP Trace™, SNP Type™, "Unleashing tools to accelerate breakthroughs in human health™™, X9™ High-Thoughput Genomics System, X9™ Real Time PCR System, and Xgrade™ are trademarks or registered trademarks of Standard BioTools Inc. or its affiliates in the United States and/or other countries. Other service marks, trademarks and trade names referred to in this Form 10-Q are the property of their respective owners.

Unless the context requires otherwise, references in this Form 10-Q to "Standard BioTools" the "Company," "we," "us," and "our" refer to Standard BioTools Inc. and its subsidiaries.

Our MD&A is organized in the following sections:

- Overview
- · Recent Developments
- Results of Operations
- Liquidity and Capital Resources
- Critical Accounting Policies and Estimates
- Recent Accounting Changes, Recently Adopted Accounting Guidance, and New Accounting Pronouncements

#### Overview

Standard BioTools Inc. is driven by a bold purpose – unleashing tools to accelerate breakthroughs in human health. We have an established portfolio of essential, standardized next-generation high resolution technologies that help biomedical researchers develop medicines faster and better. Our tools are designed to provide reliable and repeatable insights in health and disease using our proprietary mass cytometry and microfluidics technologies, which serve applications in proteomics and genomics that help transform scientific discoveries into better patient outcomes. We work with leading academic, government, pharmaceutical, biotechnology, plant and animal research, and clinical laboratories worldwide, focusing on the most pressing needs in translational and clinical research, including oncology, immunology, and immunotherapy.

We distribute our systems through our direct sales force and support organizations located in North America, Europe, and Asia-Pacific, and through distributors or sales agents in several European, Latin American, Middle Eastern, and Asia-Pacific countries. Our manufacturing operations are located in Singapore and Canada.

#### Recent Developments

Following the Private Placement, our new leadership team identified three strategic priorities: revenue growth, improving operating discipline and strategic capital allocation, as more fully discussed in Part I Item 1 "Business" in our Annual Report on Form 10-K.

We took additional actions in the first quarter of 2023 under our strategic initiative to improve operating discipline, including reductions to our headcount in Europe and additional reductions to our real estate footprint in the U.S. On February 28, 2023, we signed an agreement to sublease an additional 25% of our corporate headquarters for a period of 77 months. The agreement resulted in 50% of the space at our headquarters being subleased as of March 31, 2023. We expect to recognize \$9.1 million of sublease income over the term of this new agreement, with payments expected to commence on December 1, 2023.

## Results of Operations

The following table presents our condensed consolidated statements of operations and as a percentage of total revenue for the three months ended March 31, 2023 and 2022 (\$ in thousands):

	Three Months Ended March 31,					
	2023			2022		
Revenue	\$	25,119	100%	\$	26,504	100%
Costs and expenses:						
Cost of product revenue		10,203	41		12,339	47
Cost of service revenue		2,792	11		1,928	7
Research and development		6,409	26		8,865	33
Selling, general and administrative		22,308	89		30,875	117
Total costs and expenses		41,712	167		54,007	204
Loss from operations		(16,593)	(67)		(27,503)	(104)
Interest expense		(1,117)	(5)		(1,030)	(4)
Loss on forward sale of Series B Preferred Stock		_	_		(37,792)	(143)
Loss on Bridge Loans		_	_		(10,655)	(40)
Other income, net		1,130	4		118	
Loss before income taxes		(16,580)	(68)		(76,862)	(290)
Income tax benefit (expense)		(263)	(1)		574	2
Net loss	\$	(16,843)	(69)%	\$	(76,288)	(288)%

## Strategic Financing and Business Improvement Actions

Our operating results include costs related to the strategic financing transaction and the subsequent business improvement actions taken by the new leadership team, including the ongoing rationalization of our product portfolio and the phased restructuring plan announced in August 2022. These items increased our operating loss by \$0.6 million and \$4.8 million for the three months ended March 31, 2023 and 2022, respectively, as shown below (\$ in thousands):

	Three	Year-over-Year		
	2023		2022	Change
Cost of product and service revenue:				
Restructuring (see Note 14)	\$	213	\$	NA
Research and development:				
Restructuring (see Note 14)		(76)		NA
Selling, general and administrative:				
Restructuring and other related costs (see Note 14)		220	_	NA
Strategic financing support <sup>1</sup>		_	3,400	(100)%
Severance costs <sup>2</sup>		_	1,390	(100)%
Enterprise resource planning (ERP) upgrade		262		NA
Total selling, general and administrative items		482	4,790	(90)%
Total	\$	619	\$ 4,790	(87)%

- (1) Costs to prepare the Private Placement, including legal and consulting expenses
- (2) Termination benefits for members of the former management team, including the former CEO

#### Revenue

We generate revenue primarily from sales of our products and services. Other revenue consists of revenue from product development and license agreements.

Our product revenue consists of sales of instruments and consumables. Consumables revenue is largely driven by the size of our active installed base of instruments and the level of usage per instrument. Service revenue is linked to the sales and active installed base of our instruments as our service revenue primarily consists of post-warranty service contracts, preventive maintenance plans, instrument parts, installation and training for our instruments. We expect the average selling prices of our products and services to fluctuate over time based on market conditions, product mix, and currency fluctuations.

No single customer represented more than 10% of our total revenue for the three months ended March 31, 2023, and 2022, respectively. Revenue from our five largest customers represented 22% and 21% of total revenue for the three months ended March 31, 2023, and 2022, respectively.

Revenues by product type and as a percentage of total revenue were as follows (\$ in thousands):

	Three Months Ended March 31,					Year-over-Year Change
		2023		20	22	Change
Revenue:						
Instruments	\$	5,923	24 %	\$ 7,523	28 %	(21)%
Consumables		11,515	46	12,481	47	(8)%
Product revenue		17,438	70	20,004	75	(13)%
Service revenue		6,881	27	6,144	23	12%
Product and service revenue		24,319	97	26,148	98	(7)%
Other revenue		800	3	356	2	125%
Total revenue	\$	25,119	100 %	\$ 26,504	100 %	(5)%

Total revenue decreased by \$1.4 million, or 5%, for the three months ended March 31, 2023, compared to the three months ended March 31, 2022, driven by a \$1.6 million, or 21%, decline in instruments revenue and a \$1.0 million, or 8%, decline in consumables revenue, offset in part by a \$0.7 million, or 12%, increase in service revenue and a \$0.4 million increase in other revenue. Year-over-year changes in foreign exchange rates negatively impacted the Company's total revenue by approximately 1.9%, or \$0.5 million. Changes in revenue are more fully discussed in the following sections.

#### Revenue by Geographic Area

Revenue by geographic region of our customers' facilities and as a percentage of total revenue were as follows (\$ in thousands):

I free Months Ended March 31,				
2023		202	2	Change
\$ 11,662	46 %	\$ 12,930	49 %	(10)%
7,837	32	8,609	32	(9)%
5,620	22	4,965	19	13%
\$ 25,119	100 %	\$ 26,504	100 %	(5)%
\$	\$ 11,662 7,837 5,620	2023 \$ 11,662 46 % 7,837 32 5,620 22	2023         202           \$ 11,662         46 %         \$ 12,930           7,837         32         8,609           5,620         22         4,965	2023         2022           \$ 11,662         46 %         \$ 12,930         49 %           7,837         32         8,609         32           5,620         22         4,965         19

Thus Months Ended Mouse 21

Americas revenue decreased by \$1.3 million, or 10%, for the three months ended March 31, 2023, compared to the three months ended March 31, 2022. The year-over-year decline was primarily attributable to a \$1.2 million, or 45%, decrease in instruments revenue and a \$0.7 million, or 11%, decline in consumables revenue, partially offset by a \$0.4 million increase in other revenue. Lower consumables revenue reflects a \$2.3 million decrease in sales of COVID 19 test products revenue, partially offset by higher sales of other consumables.

EMEA region revenue decreased by \$0.8 million, or 9%, for the three months ended March 31, 2023, compared to the three months ended March 31, 2022. The year-over-year decline was due to a \$0.6 million, or 20%, reduction in instruments revenue and a \$0.4 million, or 9%, decrease in consumables revenue, partially offset by a \$0.2 million, or 9%, increase in service revenue. A stronger dollar negatively impacted EMEA revenues by approximately \$0.3 million or 3.3%.

In Asia-Pacific, revenue increased by \$0.7 million, or 13%, for the three months ended March 31, 2023, compared to the three months ended March 31, 2022, driven primarily by a \$0.3 million, or 8%, increase in product revenue, and a \$0.3 million, or 33%, increase in service revenue. A stronger dollar negatively impacted Asia-Pacific revenues by approximately \$0.2 million or 4.5% percent.

#### Seament Revenue - Product and Service

Segment product and service revenue and as a percentage of the respective segment's total revenue was as follows (\$ in thousands):

	Three Months Ended March 31,						Year-over-Year Change
	2023			2022			
Proteomics:							
Instruments	\$	4,499	30%	\$	4,370	32%	3%
Consumables		5,548	37		4,766	35	16%
Product revenue		10,047	67		9,136	67	10%
Service revenue		5,153	33		4,394	33	17%
Product and service revenue	\$	15,200	100%	\$	13,530	100%	12%
Genomics:							
Instruments	\$	1,424	16%	\$	3,153	25%	(55)%
Consumables		5,967	65		7,715	61	(23)%
Total product revenue		7,391	81		10,868	86	(32)%
Service revenue		1,728	19		1,750	14	(1)%
Product and service revenue	\$	9,119	100%	\$	12,618	100%	(28)%

Proteomics product and service revenue increased by \$1.7 million, or 12%, during the three months ended March 31, 2023, compared to the three months ended March 31, 2022. The year-over-year increase was primarily attributable to a \$0.8 million, or 16%, increase in consumables revenue and a \$0.8 million, or 17%, increase in service revenue.

Genomics product and service revenue declined by \$3.5 million, or 28%, during the three months ended March 31, 2023, compared to the three months ended March 31, 2022. The year-over-year decline was due in part to a \$1.7 million, or 55%, reduction in instruments revenue, driven by lower unit sales, and a \$1.7 million, or 23%, decline in consumables revenue. Lower revenue from consumable products reflects a \$2.3 million decrease in sales of COVID-19 test products, partially offset by growth in other consumables revenue.

#### Segment Revenue - Other

Segment other revenue and as a percentage of total other revenue was as follows (\$ in thousands):

	Three Months Ended March 31,					Year-over-Year	
	2023			2022		Change	
Proteomics	\$ —	%	\$	250	70%	(100)%	
Genomics	800	100		106	30	NA	
Total other revenue	\$ 800	100%	\$	356	100%	125%	

Other revenue is principally comprised of sales from product development and license agreements. Other revenue increased by \$0.4 million due to a \$0.7 million increase in genomics product development revenue, partially offset by a decline in proteomics licensing revenue.

## Product and Service Cost, Product and Service Gross Profit, and Product and Service Margin

Cost of product revenue includes manufacturing costs incurred in the production process, including component materials, labor and overhead, installation, packaging, and delivery costs. In addition, cost of product revenue includes amortization of developed technology and intangibles, royalty costs for licensed technologies included in our products, warranty costs, provisions for slow-moving excess and obsolete inventory, and stock-based compensation expense. Our cost of product revenue and related product margin may fluctuate depending on the capacity utilization of our manufacturing facilities in response to market conditions and the demand for our products.

Cost of service revenue includes direct labor hours, overhead and instrument parts. Our cost of service revenue and related service margin may fluctuate depending on the variability in material and labor costs of servicing.

Product and service cost, product and service gross profit, and product and service margin were as follows (\$ in thousands):

	Three Months E			
	 2023	2022	Year-over-Year Change	
Cost of product revenue	\$ 10,203	\$ 12,339	(17)%	
Cost of service revenue	 2,792	1,928	45%	
Cost of product and service revenue	\$ 12,995	\$ 14,267	(9)%	
			=	
Product and service gross profit	\$ 11,324	\$ 11,881	(5)%	
Product and service margin	46.6 %	45.4 %	6 1.2 ppt	

Product and service gross profit declined by \$0.6 million, or 5%, for the three months ended March 31, 2023, compared to the three months ended March 31, 2022. The year-over-year reduction in gross profit was primarily attributable to lower revenue. The year-over-year increase in product and service margin reflects an improved mix of higher-margin revenue and better pricing, partially offset by lower manufacturing capacity utilization, and increases in warranty expense and service cost.

## **Operating Expenses**

Operating expenses were as follows (\$ in thousands):

	Three Months Ended March 31,				Year-over-Year	
	2023		2022		Change	
Research and development	\$	6,409	\$	8,865	(28)%	
Selling, general and administrative		22,308		30,875	(28)%	
Total operating expenses	\$	28,717	\$	39,740	(28)%	

## Research and Development (R&D)

R&D expense consists primarily of compensation-related costs, product development and material expenses, and other allocated facilities and information technology expenses. Our R&D efforts have focused primarily on enhancing our technologies and supporting development and commercialization of new and existing products and services. R&D expense also includes costs incurred in conjunction with research grants and product development arrangements.

R&D expense decreased by \$2.5 million, or 28%, for the three months ended March 31, 2023 compared to the three months ended March 31, 2022 primarily due to lower compensation and consulting costs and reduced spending on laboratory supplies. These reductions were related to our strategic initiatives to reduce headcount and improve operating efficiencies by engaging in lower-cost and more focused R&D projects and activities.

## Selling, General and Administrative (SG&A)

SG&A expense consists primarily of personnel costs for our sales and marketing, business development, finance, legal, human resources, information technology and general management, as well as professional services, including legal and accounting.

SG&A expense decreased by \$8.6 million, or 28%, for the three months ended March 31, 2023 compared to the three months ended March 31, 2022. The year-over-year decline was primarily attributable to expenses incurred in the first quarter of last year, including \$3.4 million in legal and other professional fees related to the Private Placement and \$1.2 million in severance costs for our former CEO. Salaries and benefits expense and stock-based compensation expense were also lower by \$2.2 million and \$0.8 million, respectively, as a result of the restructuring plan initiated in August 2022 that downsized our global workforce.

## Segment Loss from Operations

Segment losses from operations were as follows (\$ in thousands):

	Three Months Ended	d March 31,	Year-over-Year	
	2023	2022	Change	
Loss from operations:				
Proteomics	\$ (5,673) \$	(5,350)	6%	
Genomics	(230)	(5,482)	(96)%	
Corporate expenses	(10,690)	(16,671)	(36)%	
Total loss from operations	\$ (16,593) \$	(27,503)	(40)%	

Proteomics loss from operations for the three months ended March 31, 2023 increased by \$0.3 million, or 6%, over the three months ended March 31, 2022, due primarily to lower product and service margin, driven by lower manufacturing capacity utilization, and increases in warranty expense and service cost.

Genomics loss from operations for the three months ended March 31, 2023 decreased by \$5.3 million, or 96%, from the three months ended March 31, 2022, due primarily to a \$4.9 million reduction in operating expenses, including a \$2.5 million decline in salaries and benefits expense and a \$0.6 million decrease in share-based compensation expense. The year-over-year reduction in operating loss also reflects improvement in product and service margin, partially offset by a \$2.8 million decline in revenue.

Corporate expenses include general and administrative expenses for functions shared by both operating segments, such as executive management, human resources and finance. Corporate expenses in the three months ended March 31, 2023, declined by \$6.0 million, or 36%, from the same period in 2022, due primarily to the prior-year SG&A expenses related to the Private Placement and severance costs, as more fully discussed above.

### Interest Expense and Other Non-Operating Income (Expense)

Interest expense and other non-operating income (expense) were as follows (\$ in thousands):

	I nree Months Ended March 31,			Year-over-Year	
	2023		2022		Change
Interest expense	\$ (	1,117)	\$	(1,030)	8%
Loss on forward sale of Series B Preferred Stock		_		(37,792)	NA
Loss on Bridge Loans		_		(10,655)	NA
Other income, net		1,130		118	NA
Total	\$	13	\$	(49,359)	(100)%

The improvement in non-operating income (expense) in the first quarter of 2023 compared to the first quarter of 2022 primarily reflects 2022 losses related to the Private Placement. The Purchase Agreements for the Series B Preferred Stock were accounted for as forward sales contracts and recorded at fair value. The Bridge Loans were also recorded at fair value. In the three months ended March 31, 2022, the \$37.8 million loss on the forward sales of Series B Preferred Stock and the loss on the Bridge Loans of \$10.7 million reflected the increase in the price of our common stock from January 23, 2022 (the date of the Purchase Agreements and the Bridge Loan agreements) to March 31, 2022.

The increase in other income, net of \$1.0 million for the three months ending March 31, 2023 compared to March 31, 2022 was primarily due to the interest earned on money market funds and short-term investments. We had no such investments until after the closing date of the Private Placement on April 4, 2022.

## Income Tax Benefit (Expense)

We recorded an income tax expense of \$0.3 million in the three months ended March 31, 2023 and an income tax benefit of \$0.6 million for the three months ended March 31, 2022. The increase in our tax provision reflects the effect of our foreign operations, which reported pre-tax income in the first quarter of 2023 and pre-tax loss in the first quarter of 2022. The effective tax rate (benefit) was 1.6% in the three months ended March 31, 2023 compared to (0.7%) in the three months ended March 31, 2022. The Company's effective tax rates for both periods differ from the 21% U.S. Federal statutory tax rate primarily due to valuation allowances recorded against deferred tax assets on domestic losses and the tax rate differences between the U.S. and foreign countries.

## **Liquidity and Capital Resources**

Our liquidity and capital requirements depend upon many factors, including market acceptance of our products and services; effectiveness of our business improvement initiatives and restructuring programs; costs of supporting sales growth, product quality, R&D, and capital expenditures, including our ERP upgrade; and costs and timing of acquiring other businesses, assets or technologies.

We continually evaluate our liquidity requirements considering our operating needs, growth initiatives, and capital resources. We expect that our existing liquidity and sources of capital will be sufficient to support our operations over the next 12 months from the filing date of this Form 10-Q.

#### Sources of Liquidity

Our principal sources of liquidity are cash and cash equivalents, short-term investments, and to a lesser extent, borrowings available under our Revolving Credit Facility that matures August 2, 2023. Our collective balances of cash, cash equivalents and short-term investments were \$154.5 million at March 31, 2023 and \$165.8 million at December 31, 2022.

Under our Revolving Credit Facility, borrowings of up to \$15.0 million are limited to the amount of our eligible accounts receivable and inventory collateral. As of March 31, 2023, we had no borrowings outstanding under the Revolving Credit Facility and the total availability was \$7.1 million.

#### Capital Resources and Commitments

We enter into arrangements that serve as sources of capital and the associated contractual agreements may result in firm or contingent obligations of the Company. In addition to our common stockholders' equity, our sources of capital primarily include debt, mezzanine equity, and operating leases. Our Series B Preferred Stock, which is classified as mezzanine equity, contains rights that may result in their conversion to our common stock or their redemption in cash. Our term loan and operating lease arrangements require cash repayment and our convertible debt that matures on December 1, 2024 contains rights that may result in their conversion to our common stock prior to maturity.

We also enter into contractual and legally binding commitments to purchase goods. Most of these contracts are cancellable with little or no notice or penalty. However, once a vendor has incurred costs to fulfill a contract with us, and which costs cannot be otherwise deployed, we are liable for those costs upon cancellation.

In the first three months of 2023, there have been no material changes to the cash commitments and contingent obligations associated with the arrangements described above, as reported in our Annual Report on Form 10-K for the fiscal year ended December 31, 2022.

The terms and provisions of our debt, leases and mezzanine equity are more fully discussed in Notes 6, 7 and 9, respectively, in the unaudited condensed consolidated financial statements.

#### Cash Flow Activity

Our cash flow summary was as follows (\$ in thousands):

	i iiree Monti	S Eliueu Marcii 51,
	2023	2022
Cash flow summary:		
Net cash used in operating activities	\$ (8,48)	5) \$ (15,590)
Net cash provided by (used in) investing activities	43,15	1 (868)
Net cash provided by (used in) financing activities	(2,558	3) 18,075
Effect of foreign exchange rate fluctuations on cash and cash equivalents	2	8 (85)
Net increase in cash, cash equivalents and restricted cash	\$ 32,13	\$ 1,532

We derive cash flows from operations primarily by collecting amounts due from sales of our products and services, and fees earned under our product development and license agreements. Our cash flows from operating activities are also significantly influenced by our use of cash for operating expenses and working capital to support the business. We have historically experienced negative cash flows from operating activities as we have expanded our business and built our infrastructure, domestically and internationally.

In the three months ended March 31, 2023, we used \$44.2 million of net proceeds from the sales and maturities of short-term investments to help fund \$8.5 million of net cash used in operating activities, \$2.5 million of common stock repurchases, and a \$32.1 million increase in cash and cash equivalents. In the three months ended March 31, 2022, we used \$18.2 million of net debt proceeds in part to fund \$15.6 million used in operating activities.

#### **Operating Activities**

Net cash used in operating activities for the three months ended March 31, 2023 declined by \$7.1 million compared to the same period in 2022. The improvement reflects a lower net loss and adjustments for non-cash items, which collectively used \$9.8 million in the first three months of 2023 compared to \$18.7 million used in the same period of 2022. This improvement was partially offset by unfavorable changes in net operating assets and liabilities, which provided \$1.3 million and \$3.1 million in the three months ended March 31, 2023 and 2022.

#### Investing Activities

Net cash provided by investing activities for the three months ended March 31, 2023 was \$43.2 million compared to \$0.9 million used in the three months ended March 31, 2022. The first quarter of 2023 primarily reflects \$44.2 million of proceeds from sales and maturities of short-term investments, net of purchases.

#### Financing Activities

Financing activities used cash of \$2.6 million in the first three months of 2023 and provided cash of \$18.1 million in the same period of 2022. These first-quarter changes in cash from financing activities primarily reflect \$2.5 million of common stock share repurchases in 2023 and \$18.2 million of net debt proceeds in 2022, reflecting \$25.0 million of borrowings under the Bridge Loans and the repayment of \$6.8 million borrowed under our Revolving Cody Resulting Section 10 million of common stock share repurchases in 2023 and \$18.2 million of common stock share repurchases in 2023 and \$18.2 million of common stock share repurchases in 2023 and \$18.2 million of common stock share repurchases in 2023 and \$18.2 million of common stock share repurchases in 2023 and \$18.2 million of common stock share repurchases in 2023 and \$18.2 million of common stock share repurchases in 2023 and \$18.2 million of common stock share repurchases in 2023 and \$18.2 million of common stock share repurchases in 2023 and \$18.2 million of common stock share repurchases in 2023 and \$18.2 million of common stock share repurchases in 2023 and \$18.2 million of common stock share repurchases in 2023 and \$18.2 million of common stock share repurchases in 2023 and \$18.2 million of common stock share repurchases in 2023 and \$18.2 million of common stock share repurchases in 2023 and \$18.2 million stock shar

Repurchases of common stock are expected to be funded by cash on hand. The timing and amount of any future common stock repurchases will depend on several factors, including stock price, market and business conditions, the daily trading volume of our stock and applicable SEC regulations. Repurchases may be suspended or discontinued at any time.

#### Critical Accounting Policies and Estimates

Management's discussion and analysis of our financial condition and results of operations are based on our unaudited condensed consolidated financial statements and related notes, which have been prepared in accordance with generally accepted accounting principles in the United States (U.S. GAAP). The preparation of these financial statements requires the use of estimates and assumptions to determine the value of the assets, liabilities, revenues and expenses reported on the condensed consolidated balance sheets and statements of operations. We develop these estimates after considering historical transactions, the current economic environment and various other assumptions considered reasonable under the circumstances. Actual results may differ materially from these estimates and judgments. Accounts that rely heavily on estimated information to determine their values include revenue, trade receivables, inventories, right-of-use assets, goodwill, long-lived intangible assets, lease liabilities, income tax liabilities (assets), and preferred equity. Refer to Item 7 in our Annual Report on Form 10-K for the year ended December 31, 2022 for additional information regarding our critical accounting policies and estimates.

There have been no significant changes to the Company's significant accounting policies described in Note 2 in Item 8 of our Annual Report on Form 10-K for the year ended December 31, 2022.

#### Recent Accounting Changes, Recently Adopted Accounting Guidance, and New Accounting Pronouncements

None

#### Item 3 Quantitative and Qualitative Disclosures About Market Risk

Not applicable

#### Item 4. Controls and Procedures

#### Evaluation of Disclosure Controls and Procedures

Our management, with the participation of our Chief Executive Officer and our Chief Financial Officer, evaluated the effectiveness of our disclosure controls and procedures as of March 31, 2023. The term "disclosure controls and procedures," as defined in Rules 13a-15(e) and 15d-15(e) under the Exchange Act, means controls and other procedures of a company that are designed to ensure that information required to be disclosed by a company in the reports that it files or submits under the Exchange Act is recorded, processed, summarized and reported, within the time periods specified in the SEC's rules and forms. Disclosure controls and procedures include, without limitation, controls and procedures designed to ensure that information required to be disclosed by a company in the reports that it files or submits under the Exchange Act is accumulated and communicated to the company's management, including its principal executive and principal financial officers, as appropriate to allow timely decisions regarding required disclosure. Management recognizes that any controls and procedures, no matter how well designed and operated, can provide only reasonable assurance of achieving their objectives and management necessarily applies its judgment in evaluating the cost-benefit relationship of possible controls and procedures. Based on the evaluation of our disclosure controls and procedures as of March 31, 2023, our Chief Executive Officer and Chief Financial Officer concluded that, as of such date, our disclosure controls and procedures were effective at the reasonable assurance level.

#### Changes in Internal Control Over Financial Reporting

There were no changes in our internal control over financial reporting that occurred during the three months ended March 31, 2023 that have materially affected, or are reasonably likely to materially affect, our internal control over financial reporting.

#### Limitations on the Effectiveness of Controls

Control systems, no matter how well conceived and operated, are designed to provide a reasonable, but not an absolute, level of assurance that the objectives of the control system are met. Further, the design of a control system must reflect the fact that there are resource constraints, and the benefits of controls must be considered relative to their costs. Because of the inherent limitations in all control systems, no evaluation of controls can provide absolute assurance that all control issues and instances of fraud, if any, have been detected. Because of the inherent limitations in any control system, misstatements due to error or fraud may occur and not be detected.

#### PART II. OTHER INFORMATION

#### Item 1. Legal Proceedings

Information with respect to certain legal proceedings is included in Note 15 to the Condensed Consolidated Financial Statements (Unaudited) included in Part I, Item 1 of this quarterly report.

#### Item 1A. Risk Factors

We operate in a rapidly changing environment that involves numerous uncertainties and risks. You should carefully consider the risk factors discussed in Part I Item 1A "Risk Factors" in our Annual Report on Form 10-K for the fiscal year ended December 31, 2022, which could materially affect our business, financial condition, or results of operations. The risks in our Annual Report on Form 10-K are not the only ones we face. Our business is also subject to the risks that affect many other companies, such as employee relations, general economic conditions, global geopolitical events and international operations. Further, additional risks not currently known to us or that we currently believe are immaterial may in the future materially and adversely affect our business, operations, liquidity and stock price. If any of these risks occur, our business, results of operations, or financial condition could suffer, the trading price of our securities could decline, and you may lose all or part of your investment.

#### Item 2. Unregistered Sales of Equity Securities and Use of Proceeds

#### Issuer Purchases of Equity Securities

On November 23, 2022, our Board of Directors authorized a share repurchase program (the 2022 Share Repurchase Program) pursuant to which the Company may repurchase up to \$20.0 million of the Company's common stock through open market or privately negotiated transactions until December 31, 2023. The repurchases are contingent upon favorable market and business conditions and are funded by cash on hand. The program does not obligate the Company to acquire any specific number of shares.

The following table provides monthly information with respect to the shares of common stock repurchased by us during the three months ended March 31, 2023:

Period	Total Number of Shares Purchased	Average Price Paid Per Share (1)	Total Number of Shares Purchased as Part of Publicly Announced Program	Approximate Dollar Value of Shares that May Yet Be Purchased Under the Program
January 1-31, 2023	347,826	\$1.72	347,826	\$18.8 million
February 1-28, 2023	398,473	\$2.06	398,473	\$18.0 million
March 1-31, 2023	504,185	\$2.08	504,185	\$17.0 million

<sup>&</sup>lt;sup>1</sup> Average price paid per share includes commission fees.

#### Item 3. Defaults Upon Senior Securities

None.

#### Item 4. Mine Safety Disclosures

None.

#### Item 5. Other Information

None.

#### Item 6. Exhibits

The documents listed in the Exhibit List, which follows below, are incorporated by reference or are filed with this quarterly report on Form 10-Q, in each case as indicated therein (numbered in accordance with Item 601 of Regulation S-K).

#### EXHIBIT LIST

Exhibit Number	Description	Incorporated by Reference From Form	Incorporated by Reference From Exhibit Number	Date Filed
3.1	Eighth Amended and Restated Certificate of Incorporation filed on February 15, 2011.	10-K	3.1	3/28/2011
3.2	Amended and Restated Bylaws of Standard BioTools Inc.	S-8	4.8	4/1/2022
3.3	Certificate of Amendment to the Eighth Amended and Restated Certificate of Incorporation.	S-8	4.3	4/1/2022
3.4	Certificate of Designation of Rights, Preferences and Privileges of Series A Participating Preferred Stock.	8-K	3.1	11/22/2016
3.5	Certificate of Elimination of Series A Participating Preferred Stock.	8-K	3.1	8/2/2017
3.6	Certificate of Designations of Rights, Preferences and Privileges of Series B-1 Convertible Preferred Stock.	8-K	3.6	4/5/2022
3.7	Certificate of Designations of Rights, Preferences and Privileges of Series B-2 Convertible Preferred Stock,	8-K	3.7	4/5/2022
10.1	Sublease, dated as of February 28, 2023, between Standard BioTools Inc., and First Databank, Inc.	Filed herewith		
31.1	Certification Pursuant to Rule 13a-14(a)/15d-14(a), as Adopted Pursuant to Section 302 of the Sarbanes-Oxley Act of 2002 of Chief Executive Officer.	Filed herewith		
31.2	Certification Pursuant to Rule 13a-14(a)/15d-14(a), as Adopted Pursuant to Section 302 of the Sarbanes-Oxley Act of 2002 of Chief Financial Officer.	Filed herewith		
32.1(1)	Certification Pursuant to 18 U.S.C. Section 1350, as Adopted Pursuant to Section 906 of the Sarbanes-Oxley Act of 2002 of Chief Executive Officer.	Filed herewith		
32.2(1)	Certification Pursuant to 18 U.S.C. Section 1350, as Adopted Pursuant to Section 906 of the Sarbanes-Oxley Act of 2002 of Chief Financial Officer.	Filed herewith		
101.INS	Inline XBRL Instance Document - the instance document does not appear in the Interactive Data File because its XBRL tags are embedded within the Inline XBRL document.	Filed herewith		
101.SCH	Inline XBRL Taxonomy Extension Schema Document	Filed herewith		
101.CAL	Inline XBRL Taxonomy Extension Calculation Linkbase Document	Filed herewith		
101.DEF	Inline XBRL Taxonomy Extension Definition Linkbase Document	Filed herewith		
101.LAB	Inline XBRL Taxonomy Extension Label Document	Filed herewith		
101.PRE	Inline XBRL Taxonomy Extension Presentation Document	Filed herewith		
104	Cover Page Interactive Data File (formatted as inline XBRL with applicable taxonomy extension information contained in Exhibits 101).	Filed herewith		

<sup>(1)</sup> In accordance with Item 601(b)(32)(ii) of Regulation S-K and SEC Release No. 33-8238 and 34-47986, Final Rule: Management's Report on Internal Control Over Financial Reporting and Certification of Disclosure in Exchange Act Periodic Reports, the certifications furnished in Exhibits 32.1 and 32.2 hereto are deemed to accompany this Form 10-Q and will not be deemed "filed" for purposes of Section 18 of the Exchange Act. Such certifications will not be deemed to be incorporated by reference into any filing under the Securities Act or the Exchange Act, except to the extent that the registrant specifically incorporates them by reference.

#### 0.SIGNATURES

Pursuant to the requirements of the Securities Exchange Act of 1934, the registrant has duly caused this report to be signed on its behalf by the undersigned thereunto duly authorized.

STANDARD BIOTOOLS INC.

Dated: May 9, 2023

/s/ Michael Egholm Michael Egholm Chief Executive Officer and President (Principal Executive Officer)

Dated: May 9, 2023 By:

/s/ Vikram Jog Vikram Jog Chief Financial Officer (Principal Accounting and Financial Officer)

#### **SUBLEASE**

THIS SUBLEASE (this "Sublease") is dated for reference purposes as of February 28, 2023, and is made by and between STANDARD BIOTOOLS INC., a Delaware corporation (formerly known as Fluidigm Corporation) ("Sublessor"), and FIRST DATABANK, INC., a Missouri corporation ("Sublessee"). Sublessor and Sublessee hereby agree as follows:

- 1. Recitals: This Sublease is made with reference to the fact that GNS NORTH TOWER, LP (successor-in-interest to AP3-SF3 CT NORTH, LLC), as landlord ("Master Lessor"), and Sublessor, as tenant, entered into that certain lease, dated as of March 20, 2019 (the "Original Lease"), as amended by that certain First Amendment to Lease dated as of April 26, 2019 (the "First Amendment") and that certain Confirmation and Second Amendment to Lease dated as of February 25, 2020 (the "Second Amendment"; together with the Original Lease and the First Amendment, the "Master Lease"), with respect to premises consisting of approximately 77,929 rentable square feet of space, located on the 18<sup>th</sup> 21<sup>st</sup> floors (the "Premises") of Two Tower Place, South San Francisco, California(the "Building"). A copy of the Master Lease is attached hereto as Exhibit A.
- 2. <u>Premises</u>: Sublessor hereby subleases to Sublessee, and Sublessee hereby subleases from Sublessor, a portion of the Premises consisting of approximately 19,482 rentable square feet of space comprising the entirety of the 21<sup>st</sup> floor of the Building (hereinafter, the "Subleased Premises"). The Subleased Premises are more particularly described on <u>Exhibit B</u> attached hereto. The size of the Subleased Premises shall not be subject to remeasurement except to the extent of a remeasurement of the Premises pursuant to Section 1.3 of the Master Lease.

#### 3. Term:

Term. The term (the "Term") of this Sublease shall be for the period commencing on the later of (i) Delivery of Possession (as hereinafter defined) of the Subleased Premises to Sublessee, and (ii) December 1, 2023 (the "Commencement Date") and ending on April 30, 2030 (the "Expiration Date"), unless this Sublease is sooner terminated pursuant to its terms or the Master Lease sooner expires pursuant to its terms. Sublessor anticipates that Delivery of Possession of the Subleased Premises to Sublessee shall occur on December 1, 2023. Delivery of Possession shall occur upon the last of the following to occur: (i) Sublessor has delivered a fully executed Master Lessor's consent, in form reasonably acceptable to Sublessee (provided the form shall be deemed reasonably acceptable to Sublessee if Sublessee signs it); (ii) Sublessor has vacated the Subleased Premises, delivered possession of the Subleased Premises to Sublessee with Sublessor's Work (as defined in Paragraph 7) completed and otherwise in the condition required in this Sublease; (iii) Sublessor has provided Sublessee keys or other means of access; and (iv) Sublessor has provided Sublessor early entry as set forth in Paragraph 3.B below. In furtherance of the foregoing, in the event that Sublessor has not so provided the early access set forth in Paragraph 3.B below, Delivery of Possession and the Term of this Lease shall occur only after the expiration of the six (6) week early access period, as set forth below. If Delivery of Possession does not occur by December 1, 2023 for any reason other than Force Majeure or delays by Sublessee, the Term of this Sublease shall not commence and Sublessee shall be entitled to two (2) days of abatement of Base Rent commencing on the Commencement Date for each day of delay thereafter, and if such failure continues beyond March 1, 2024, then Sublessee shall be entitled to terminate this Sublease by delivering written notice thereof to Sublessor on or before the date that Delivery of Possession has occurred. Notwithstanding the foregoing, if Sublessor has not obtained Master Lessor's consent to this Sublease within forty-five (45) days of the date hereof, Sublessee shall have the right to terminate this Sublease as provided in Paragraph 22 below. At the time Sublessor requests Master Lessor's consent to this Sublease, Sublessor shall request that Master Lessor provide an agreement between Master Lessor and Sublessee, wherein Master Lessor agrees, in the event the Master Lease

terminates, Master Lessor will recognize Sublessee as tenant in the Subleased Premises pursuant to the terms and conditions of this Sublease.

Early Entry. Notwithstanding the foregoing, Sublessor shall give access to Sublessee and shall permit Sublessee to enter the Subleased Premises commencing the later of (i) October 20, 2023 and (ii) the date Master Lessor's consent to this Sublease has been received, solely for the purpose of installing furniture, fixtures and equipment and not for the purpose of conducting business therein, provided (i) Sublessee has delivered to Sublessor the Security Deposit and first month's Base Rent as required under Paragraph 4 and (ii) Sublessee has delivered to Sublessor evidence of all insurance required under this Sublease (but if Sublessor is delayed in providing such early entry due to Sublessee's failure to provide the items set forth in subparts (i) and (ii) hereof, Sublessor shall be deemed to have provided early access on the date it would have otherwise provided it except for such failure). Such entry shall be subject to all of the provisions of this Sublease, except for the obligation to pay Base Rent, Operating Expenses or Tax Expenses, and shall not advance the Expiration Date of this Sublease. Sublessor intends to provide entry to the Subleased Premises and provide the FF&E to Sublessee in the condition required under this Sublease on the date set forth in this Paragraph 3.B. Sublessee may inspect the Subleased Premises and the FF&E during such early entry period and inform Sublessor if any of the elements of Sublessor's Work have not been completed or if the FF&E are not in the condition required under Paragraph 24 hereof. If Sublessee fails to notify Sublessor of any defects during such period (or Sublessor remedies all defects identified by Sublessee), the Subleased Premises and the FF&E shall be deemed to be in the required condition, except with respect to latent defects, and the delivery condition for purposes of establishing the Commencement Date shall be satisfied.

### 4. Rent:

A. <u>Base Rent</u>. Sublessee shall pay to Sublessor as base rent for the Subleased Premises for each month during the Term the following amounts per month ("Base Rent").

Months	Base Rent per Month
Commencement Date-12 full	
calendar months	\$107,151.00
13-24	\$110,901.29
25-36	\$114,782.83
37-48	\$118,800.23
49-60	\$122,958.24
61-72	\$127,261.78
73-Expiration Date	\$131,715.94

Base Rent and Additional Rent, as defined in Paragraph 4.B below, shall be paid on or before the first (1st) day of each month. Base Rent and Additional Rent for any period during the Term hereof which is for less than one (1) month of the Term shall be a pro rata portion of the monthly installment based on a thirty (30) day month. If an increase in Base Rent becomes effective on a date other than the first day of a calendar month, the Base Rent for that month shall be the sum of the two applicable rates, each prorated for the portion of the month during which the rate is in effect. Base Rent and Additional Rent shall be payable without notice

or demand and without any deduction, offset, or abatement, in lawful money of the United States of America. Base Rent and Additional Rent shall be paid directly to Sublessor at:

FOR EFT / ELECTRONIC FUND TRANSFER:
BENEFICIARY NAME: STANDARD BIOTOOLS INC.
BANK OF AMERICA
ACCOUNT NUMBER:
DOMESTIC WIRES / ACH: ABA RTG NO.
ROUTING NUMBER ACH/EFT:

Checks: STANDARD BIOTOOLS INC. BANK OF AMERICA LOCKBOX SERVICES LOCK BOX 2706 MEDIA CENTER DRIVE LOS ANGELES, CA 90065

, or such other address as may be designated in writing by Sublessor.

- B. Additional Rent. In addition to Base Rent required to be paid by Sublessee to Sublessor, Sublessee shall pay to Sublessor its proportionate share (as hereinafter defined) of "Operating Expenses", "Tax Expenses" and "Utilities Costs" (as defined in Section 4.2 of the Master Lease) as and when such amounts are due under the Master Lease, as incorporated herein; provided, however, that Sublessee shall only be required to pay its proportionate share of Operating Expenses, Tax Expenses and Utilities Costs to the extent they exceed the amount charged to Sublessor by Master Lessor with respect thereto in calendar year 2024. Sublessee shall also pay to Sublessor any gross receipts or rent tax payable with respect to this Sublease and all additional costs directly incurred at the specific request of Sublessee with respect to its use of the Subleased Premises. All the above stated amounts shall be deemed additional rent ("Additional Rent"). Base Rent and Additional Rent hereinafter collectively shall be referred to as "Rent" Sublessee and Sublessor agree, that other than the payment of Base Rent and Additional Rent specifically set forth in this Sublease, Sublessee shall not be obligated to pay any other monies which are Sublessor's obligations under the Master Lease except to the extent incorporated herein under Paragraph 21.A and requested by Sublessee or required as a result of Sublessee's use of the Subleased Premises.
- C. <u>Payment of First Month's Rent</u>. Upon execution hereof by Sublessee, Sublessee shall pay to Sublessor the sum of One Hundred Seven Thousand One Hundred Fifty-One Dollars (\$107,151) which shall constitute Base Rent for the first month of the Term.
- 5. Security Deposit: Upon execution hereof by Sublessee, Sublessee shall deposit with Sublessor the sum of Two Hundred Fourteen Thousand Three Hundred Two Dollars (\$214,302) (the "Security Deposit"), in cash, as security for the performance by Sublessee of the terms and conditions of this Sublease. If Sublessee fails, after any applicable notice and opportunity to cure provided under this Sublease (unless Sublessor is then barred by applicable law from sending a notice to Sublessee with respect thereto), (i) to pay Rent or other charges due hereunder or (ii) to perform any other obligation under this Sublease, then Sublessor, after five (5) days' notice to Sublessee if same has not been cured (unless Sublessor is then barred by applicable law from sending a notice to Sublessee with respect thereto), may draw upon, use, apply or retain all or any portion of the Security Deposit for the payment of any Rent or other charge in default, for the payment of any other sum which Sublessor has become obligated to pay by reason of Sublessee's default, or to compensate Sublessor for any loss or damage which Sublessor has suffered thereby, including future rent damages under California Civil Code Section 1951.2, without prejudice to any other remedy provided herein or by law. Sublessee hereby waives the provisions of any law, now or hereafter in force, including, without limitation, California Civil Code Section 1950.7, that provides that Sublessor may claim from a security

deposit only those sums reasonably necessary to remedy defaults in the payment of Rent, to repair damage caused by Sublessee, or to clean the Subleased Premises, it being agreed that Sublessor, in addition, may claim those sums reasonably necessary to compensate Sublessor for any other loss or damage, foreseeable or unforeseeable, caused by the act or omission of Sublessee, including future rent damages following the termination of this Sublease. If Sublessor so uses or applies all or any portion of the Security Deposit, then Sublessee, within ten (10) days after demand therefor, shall deposit cash with Sublessor in the amount required to restore the Security Deposit to the full amount stated above. Upon the expiration of this Sublease, Sublessor shall return to Sublessee so much of the Security Deposit as has not been applied by Sublessor pursuant to this paragraph, or which is not otherwise required to cure Sublessee's defaults. Notwithstanding the foregoing, at any time during the term of this Sublease, Sublessee may substitute the cash security for a letter of credit in the amount of the Security Deposit required hereunder reasonably satisfactory to Sublessor (the "Letter of Credit"). The Letter of Credit must be issued by a domestic bank reasonably acceptable to Sublessor whose deposits are insured by the FDIC. If the Letter of Credit is lost, mutilated, stolen, or destroyed, Sublessee shall cooperate, at no cost to Sublessee, with Sublessor to have the Letter of Credit replaced or reissued. The Letter of Credit shall be renewed so that it will remain effective through the date that is sixty (60) days following the expiration of this Sublease and the delivery of possession of the Subleased Premises to Sublessor in accordance with the provisions of this Sublease. In addition to the L-C Draw Events in Section 20.1 of the Master Lease, if Sublessee defaults with respect to any provision of this Sublease, including, without limitation the provisions relating to the payment of Rent, Sublessor may, but shall not be required to, after any applicable notice and opportunity to Sublessee to cure provided under this Sublease (unless Sublessor is then barred by applicable law from sending a notice to Sublessee with respect thereto), draw upon all or any part of the Letter of Credit. The original of the Letter of Credit shall be returned to Sublessee within sixty (60) days of the later of (a) the termination or earlier expiration of the Sublease Term and (b) Sublessee's delivery of possession of the Subleased Premises to Sublessor. The Letter of Credit shall not operate as a limitation on any recovery to which Sublessor may be entitled. The Letter of Credit shall be subject to the terms of Article 20 of the Master Lease, as incorporated herein.

- 6. <u>Holdover</u>: In the event that Sublessee does not surrender the Subleased Premises by the Expiration Date in accordance with the terms of this Sublease, Sublessee shall indemnify, defend, protect and hold harmless Sublessor from and against all loss and liability resulting from Sublessee's delay in surrendering the Subleased Premises and pay Sublessor holdover rent as provided in Article 16 of the Master Lease.
- Sublessor's Work; Condition of the Subleased Premises: Sublessor shall deliver the Subleased Premises to Sublessee (i) in vacant (other than the FF&E, as defined in Paragraph 24), broom clean condition, with the building systems it is responsible for under the Master Lease operational and in working order (including any electrical, mechanical, building systems, and plumbing systems) to the extent necessary to service the Subleased Premises, (ii) with the Subleased Premises in compliance with all applicable statutes, ordinances, codes, rules, regulations, orders and requirements of all governmental authorities ("Requirements of Law") to the extent such compliance is Sublessor's responsibility under the Master Lease; provided Sublessee is not prevented from legally and functionally operating in the Subleased Premises for the permitted use as a result of any violation of Requirements of Law (and provided that, upon reasonable written request by Sublessee, accompanied by evidence of any violation of the Requirement of Law, Sublessor shall use commercially reasonable efforts to have Master Lessor put the Subleased Premises in compliance with Requirements of Law to the extent of Master Lessor's obligation under the Master Lease, and subject to the terms of Paragraph 21(A)(iv) below), (iii) with the VCT in the lab area replaced with carpet and the workstations that were removed reinstalled as depicted on Exhibit C-1, and (iv) the FF&E described in Exhibit C in working order (collectively, "Sublessor's Work"). The parties acknowledge and agree that, except as set forth in this paragraph, Sublessee is subleasing the Subleased Premises on an "as is" basis, and that Sublessor has made no representations or warranties with respect to the condition of the Subleased Premises.

- 8. <u>Repairs</u>: Except as expressly set forth in this paragraph, Sublessor shall have no obligation whatsoever to make or pay the cost of any alterations, improvements, or repairs to the Subleased Premises, including, without limitation, any improvement or repair required to comply with any law. Master Lessor shall be solely responsible for performance of any repairs required to be performed by Master Lessor under the terms of the Master Lease.
- Assignment and Subletting: Except as specifically provided in this Sublease, Sublessee may not assign this Sublease, sublet the Subleased Premises, transfer any interest of Sublessee therein or permit any use of the Subleased Premises by another party (collectively, "Transfer"), without the prior written consent of Sublessor, which shall not be unreasonably withheld, delayed or conditioned, and Master Lessor in accordance with the terms and provisions of the Master Lease; provided, however, subject to Master Lessor's consent, to the extent expressly required per the Master Lease (a) Sublessor's consent shall not be required for entities as described in Section 14.7 of the Master Lease, (b) Sublessor shall not withhold consent to a Transfer solely because the transferee is another tenant in the Building, Sublessor acknowledging that Sublessee may sublease all or part of the Subleased Premises or assign this Sublease to a tenant in the Building, subject to the terms of this paragraph, (c) Sublessor shall grant or withhold its consent to any proposed Transfer within fifteen (15) days of Sublessee's request and if its consent is denied, shall detail the reasons for the denial of consent, and (d) Sublessor, subject to any rights of Master Lessor, shall not have any right to recapture the Subleased Premises. Subject to Sublessor's and Master Lessor's consent as provided in this paragraph, Sublessee shall have the right to assign or sublease to, or from, any other tenant in the Building. Sublessor's waiver or consent to any assignment or subletting shall be ineffective unless set forth in writing. Any Transfer shall be subject to the terms of Article 14 of the Master Lease. If Master Lessor's consent to a proposed Transfer is not required under the Master Lease, Sublessor's consent shall likewise not be required. Notwithstanding anything contained in this Sublease to the contrary, Sublessee shall have the right to provide desk and other space to its affiliated companies, including, without limitation, Zynx, on a temporary basis without obtaining Sublessor's consent; provided, however (i) Sublessee has obtained Master Lessor's written consent thereto, (ii) such occupancy by an affiliate does not exceed ten percent (10%) of the square footage of the Subleased Premises or extend more than six (6) months, (iii) Sublessee provides Sublessor with prior written notice thereof, and (iv) such occupancy is pursuant to a commercially reasonable agreement that requires the affiliate to be bound by all of the releases set forth in this Sublease.
- 10. <u>Use</u>: Sublessee may use the Subleased Premises only for office and uses incidental thereto to the extent permitted in Section 5.1 of the Master Lease. In addition to the foregoing, subject to Master Lessor's consent, Sublessee's affiliated companies shall have the right to use the Subleased Premises as such affiliated company's address and have mail delivered to the Subleased Premises.
- 11. Effect of Conveyance: As used in this Sublease, the term "Sublessor" means the holder of the tenant's interest under the Master Lease. In the event of any assignment, transfer or termination of the tenant's interest under the Master Lease, which assignment, transfer or termination may occur at any time during the Term hereof in Sublessor's sole discretion, Sublessor shall be and hereby is entirely relieved of all covenants and obligations of Sublessor hereunder, and it shall be deemed and construed, without further agreement between the parties, that any transferee has assumed and shall carry out all covenants and obligations thereafter to be performed by Sublessor hereunder. Sublessor may transfer and deliver any security of Sublessee to the transferee of the tenant's interest under the Master Lease, and thereupon Sublessor shall be discharged from any further liability with respect thereto.
- 12. <u>Delivery and Acceptance</u>: If Sublessor fails to deliver possession of the Subleased Premises to Sublessee on or before the Commencement Date for any reason whatsoever, then this Sublease shall not be void or voidable, nor shall Sublessor be liable to Sublessee for any loss or damage; provided, however, that in such event, the Term shall not occur until Sublessor delivers possession of the Subleased Premises to Sublessee and Sublessee shall be entitled to the additional rent abatement to the extent set forth in Paragraph

- 3.A. Unless otherwise advised by Sublessee to Sublessor on or before the Commencement Date, Sublessee conclusively shall be deemed to have accepted the Subleased Premises in their as-is, then-existing condition, without any warranty whatsoever of Sublessor with respect thereto, except as specifically provided in this Sublease
- 13. <u>Improvements</u>: No alteration or improvements shall be made to the Subleased Premises, except in accordance with the Master Lease, and with the prior written consent of both Master Lessor and Sublessor, which consent by Sublessor shall not be unreasonably withheld, delayed, or conditioned. Subject to Master Lessor's consent and Sublessor's review of detailed plans, Sublessor acknowledges and consents to Sublessee rewiring the Subleased Premises and designing and installing appropriate improvements to set up an IDF room.
- 14. Release: Sublessor shall not be liable to Sublessee, nor shall Sublessee be entitled to terminate this Sublease or to abate Rent for any reason, including, without limitation: (i) failure or interruption of any utility system or service; (ii) failure of Master Lessor to maintain the Subleased Premises as may be required under the Master Lease; or (iii) penetration of water into or onto any portion of the Subleased Premises. The obligations of Sublessor shall not constitute the personal obligations of the officers, directors, trustees, partners, joint venturers, members, owners, stockholders or other principals or representatives of the business entity. Notwithstanding the foregoing, in the event Sublessee cannot, in Sublessee's reasonable judgment, use all or any portion of the Subleased Premises, for any reason whatsoever, other than Sublessee's actions or inactions, and Sublessor receives a rent abatement under the Master Lease as to the Subleased Premises as a result thereof, Sublessee shall be entitled to a corresponding rent abatement.
- 15. Insurance: Except as specifically set forth in this paragraph, Sublessee shall obtain and keep in full force and effect, at Sublessee's sole cost and expense, during the Term the insurance required under Sections 10.3 and 10.5 of the Master Lease. Sublessee shall name Master Lessor and Sublessor as additional insureds under its liability insurance policy. The release and waiver of subrogation set forth in Section 10.4 of the Master Lease, as incorporated herein, shall be binding on the parties. Subject to receipt of Master Lessor's consent, the following changes to Section 10.3 of the Master Lease, as incorporated herein, shall apply to Sublessee: (a) with respect to Section 10.3.1 the words "0% Insured's participation" are deleted; (b) Section 10.3.6 is deleted; and (c) the following changes are made to Section 10.3.7: (i) the words "or coverage changed" in subsection (v) are deleted; (ii) in subsection (vii) "\$20,000" is changed to "a commercially reasonable amount"; and (iii) the words "and at least thirty (30) days" are deleted from the third sentence. Section 10.4 is modified by deleting the words "for fire and all risk coverage, theft, or other similar insurance" from the first sentence.
- 16. Default: Sublessee shall be in default under this Sublease if Sublessee commits any act or omission which constitutes a default under the Master Lease, which has not been cured after delivery of written notice and passage of the applicable grace period provided in the Master Lease as modified, if at all, by the provisions of this Sublease. In the event of any default beyond notice and applicable cure periods, by Sublessee, Sublessor shall have all remedies provided pursuant to Section 19.2 of the Master Lease and by applicable law, including damages that include the worth at the time of award of the amount by which the unpaid rent for the balance of the term after the time of award exceeds the amount of such rental loss that the lessee proves could be reasonably avoided and the remedy described in California Civil Code Section 1951.4 (lessor may continue lease in effect after lessee's breach and abandonment and recover rent as it becomes due, if lessee has right to sublet or assign, subject only to reasonable limitations).
- 17. <u>Surrender</u>: Prior to expiration of this Sublease, Sublessee shall remove all of its trade fixtures and shall surrender the Subleased Premises to Sublessor in the condition required under the Master Lease; provided, however, Sublessee shall not be required to restore any Tenant Improvements, Alterations or wiring for data, telephone or other cabling that were installed prior to the Commencement Date or otherwise made by

Sublessor prior to delivery of the Subleased Premises to Sublessee except Sublessee shall remove all telephone, data and other cabling and wiring as required by Master Lessor if installed by Sublessee, and provided that Sublessor does not interfere with Sublessee's use of the Subleased Premises or operation of its business in the Subleased Premises other than due to the cabling and wiring being removed, Sublessee shall allow Sublessor, without reduction of Rent or other obligations of Sublessee under this Sublease, during the last two (2) weeks of the Term, to enter the Subleased Premises to remove any such cabling installed by Sublessor. If the Subleased Premises are not so surrendered, then Sublessee shall be liable to Sublessor for all liabilities Sublessor incurs as a result thereof, including costs incurred by Sublessor in returning the Subleased Premises to the required condition, plus interest thereon at the Interest Rate.

- 18. <u>Broker</u>: Sublessor and Sublessee each represents to the other that it has dealt with no real estate brokers, finders, agents, or salesmen other than Cushman Wakefield, representing both Sublessor and Sublessee in connection with this transaction. Each party agrees to hold the other party harmless from and against all claims for brokerage commissions, finder's fees or other compensation made by any other agent, broker, salesman or finder as a consequence of such party's actions or dealings with such agent, broker, salesman, or finder.
- 19. Notices: Unless at least five (5) days' prior written notice is given in the manner set forth in this paragraph, the address of each party for all purposes connected with this Sublease shall be that address set forth below its signature at the end of this Sublease. Furthermore, to be effective, a copy of all notices sent to Sublessee shall be sent to The Hearst Corporation, 300 West 57th Street, New York, NY 10019 Attention: real estate counsel and to the Subleased Premises to the attention of Cynthia MacAskill following the Commencement Date. All notices, demands or communications in connection with this Sublease shall be (a) personally delivered; or (b) properly addressed and (i) submitted to an overnight courier service, charges prepaid, or (ii) deposited in the mail (certified, return receipt requested, and postage prepaid); provided, however, all notices to Sublessor must also be provided by email to the email address provided by Sublessor. Notices shall be deemed delivered upon receipt, if personally delivered, one (1) business day after being submitted to an overnight courier service and three (3) business days after mailing, if mailed as set forth above. All notices given to Master Lessor under the Master Lease shall be considered received only when delivered in accordance with the Master Lease.
- Miscellaneous: This Sublease may not be amended except by the written agreement of all parties hereto. This Sublease may be executed in any number of counterparts, each of which shall be deemed to be an original, and all of such counterparts shall constitute one document. To facilitate execution of this Sublease, the parties may execute and exchange, by electronic mail PDF, counterparts of the signature pages. Signature pages may be detached from their counterparts and attached to a single copy of this Sublease to physically form one document. In addition, the parties hereto consent and agree that this Sublease may be signed using electronic signature technology (e.g., via DocuSign or similar electronic signature technology), and that such signed electronic record shall be valid and as effective to bind the party so signing as a paper copy bearing such party's handwritten signature. Sublessor has not had an inspection of the Premises performed by a Certified Access Specialist as described in California Civil Code § 1938. A Certified Access Specialist (CASp) can inspect the Subleased Premises and determine whether the Subleased Premises complies with all of the applicable construction-related accessibility standards under state law. Although state law does not require a CASp inspection of the Subleased Premises, the commercial property owner or lessor may not prohibit the lessee or tenant from obtaining a CASp inspection of the Subleased Premises for the occupancy or potential occupancy of the lessee or tenant, if requested by the lessee or tenant. The parties shall mutually agree on the arrangements for the time and manner of the CASp inspection, the payment of the fee for the CASp inspection, and the cost of making any repairs necessary to correct violations of construction-related accessibility standards within the Subleased Premises. Capitalized terms used but not defined in this Sublease shall have the meanings ascribed to such terms in the Master Lease.

#### 21. Other Sublease Terms:

Incorporation by Reference. Except as set forth below, the terms and conditions of this Sublease shall include all of the terms of the Master Lease and such terms are incorporated into this Sublease as if fully set forth herein, except that: (i) each reference in such incorporated sections to "Lease" shall be deemed a reference to "Sublease"; (ii) each reference to the "Premises" shall be deemed a reference to the "Subleased Premises"; (iii) each reference to "Landlord" and "Tenant" shall be deemed a reference to "Sublessor" and "Sublessee", respectively, except as otherwise expressly set forth herein; (iv) with respect to work, services, repairs, restoration, insurance, indemnities, representations, warranties or the performance of any other obligation of Master Lessor under the Master Lease, the sole obligation of Sublessor shall be to request the same in writing from Master Lessor as and when requested to do so by Sublessee, and to use Sublessor's reasonable efforts (without requiring Sublessor to engage in litigation; provided, however, Sublessee shall have the right to enforce Master Lessor's obligations in the Subleased Premises through litigation, using Sublessor's name, if required, provided Sublessee indemnifies Sublessor from any losses, costs, liabilities or damages with respect thereto) to obtain Master Lessor's performance; (v) with respect to any obligation of Sublessee to be performed under this Sublease, wherever the Master Lease grants to Sublessor a specified number of days to perform its obligations under the Master Lease, except as otherwise provided herein, Sublessee shall have three (3) fewer days to perform the obligation, including, without limitation, curing any defaults but not less than three (3) days, unless the Master Lease specifies three (3) days or less, in which case Sublessee's period shall not be less than one (1) business day; (vi) with respect to any approval required to be obtained from the "Landlord" under the Master Lease, such consent must be obtained from both Master Lessor and Sublessor, and the approval of Sublessor may be withheld if Master Lessor's consent is not obtained; (vii) in any case where the "Landlord" reserves or is granted the right to manage, supervise, control, repair, alter, regulate the use of, enter or use the Premises or any areas beneath, above or adjacent thereto, perform any actions or cure any failures, such reservation or right shall be deemed to be for the benefit of both Master Lessor and Sublessor; (viii) in any case where "Tenant" is to indemnify, release or waive claims against "Landlord", such indemnity, release or waiver shall be deemed to cover, and run from Sublessee to, both Master Lessor and Sublessor; (ix) in any case where "Tenant" is to execute and/or deliver certain documents or notices to "Landlord", such obligation shall be deemed to run from Sublessee to both Master Lessor and Sublessor; (x) all payments shall be made to Sublessor; (xi) Sublessee shall pay all consent and review fees set forth in the Master Lease to each of Master Lessor and Sublessor; (xii) Sublessee shall not have the right to terminate this Sublease due to casualty or condemnation unless Sublessor has such right under the Master Lease; (xiii) all "profit" under subleases and assignments by Sublessee shall be split evenly by Sublessor and Sublessee after Sublessee first deducts all of its costs as permitted under Section 14.3 of the Master Lease; (xiv) Sublessor's obligations under Section 4.3 are limited to forwarding statements and refunds provided by Master Lessor, and Sublessee shall have no right to dispute or audit such statements directly, but Sublessor shall use commercially reasonable efforts to audit such statements under Section 4.6 of the Master Lease on Sublessee's behalf and at Sublessee's cost, if reasonably requested by Sublessee and Sublessee shall only be obligated to pay Operating Expenses, Tax Expenses and Utility Costs to the extent they exceed the amounts payable by Sublessor with respect to the Subleased Premises in the calendar year 2024; and (xv) Tenant's Share shall mean 25% of the Premises and 5.2% of the Building ("Sublessee's proportionate share"). Under no circumstances shall rent abate under this Sublease except to the extent that rent correspondingly abates under the Master Lease as to the Subleased Premises.

Notwithstanding the foregoing, the following provisions of the Master Lease shall not be incorporated herein: Summary of Basic Lease Information (except Section 6.2); all references to the Tenant Work Letter; Sections 1.1.1, 1.2 (except the third and fourth sentences), 1.4, 2 (except the third sentence), Article 3, 4.1 (the second sentence only), 4.2.3 (with respect to the second paragraph), 4.2.4, 4.2.6, 4.6 (subject to subpart (xiv) above), 5.1 (the first sentence), 5.2.9 (the second sentence), 5.2.10, 5.3.2 (the first sentence only), 14.4 (only with respect to references to the L-C Amount), 14.7 (subject to the terms of Paragraph 9 above), 17 (the sixth sentence between the first two commas), 18 (the last sentence and after the semicolon in the first sentence

- only), 20 (subpart 20.1(A) and 20.3.1), 24.8.1 (the first sentence only), 24.8.2, 24.19, 24.25, and 24.36.1(b) (the last sentence only); Exhibits A, B, and E-H; Rider 1; First Amendment to Lease; Second Amendment to Lease. In addition, notwithstanding subpart (iii) above, (a) references in the following provisions to "Landlord" shall mean Master Lessor only: Sections 4.2.3, 4.2.5, 4.2.7, 4.3.4, 5.2.9, 6.1, 6.3 (the first two references), 6.5, 6.7, 7.1 (the first instance only), 7.2 (except the last two instances), 8.3 (except the second and third sentences), 8.4 (the sixth sentence), 11.1, 11.2, 11.4, 14.2 (the third-sixth instances only), 15.2 (the last instance only), 21, 23, 24.30, 24.33, 24.36.2 and 24.37.2; (b) references in the following provisions to "Landlord" shall mean Master Lessor and Sublessor: 5.2.6, 5.2.7, 5.3.5, 7.2 (the last two instances only), 8.2 (the last reference in the penultimate sentence), 9, 10.3.7, 15.2 (the seventh sentence) and 24.7; and (c) the reference in Section 1.3 to Section 6.1 of the Summary shall be to Paragraph 2 of this Sublease.
- B. Assumption of Obligations. This Sublease is and at all times shall be subject and subordinate to the Master Lease and the rights of Master Lessor thereunder. In the event the Master Lease is terminated for any reason whatsoever, this Sublease shall terminate simultaneously with such termination (unless Master Lessor or a successor tenant agrees to permit Sublessee to continue to occupy the Subleased Premises on the terms of this Sublease for the remainder of the Term), without any liability of Sublessor to Sublessee unless the termination is due to Sublessor's violation of this Sublease. Other than in connection with the termination of the Master Lease pursuant to Article 11 or 12, Sublessor shall not enter into an agreement with Master Lessor to terminate the Master Lease and shall comply with and fulfill all its obligations under the Master Lease as required so that Master Lessor does not terminate the Master Lease as a result of Sublessor's failure to perform (unless Master Lessor or a successor tenant agrees to permit Sublessee to continue to occupy the Subleased Premises on the terms of this Sublease for the remainder of the Term). In the event of a conflict between the provisions of this Sublease and the Master Lease, as between Sublessor and Sublessee, the provisions of this Sublease shall control. In the event of a conflict between the express provisions of this Sublease shall prevail.
- 22. <u>Conditions Precedent</u>: This Sublease and Sublessor's and Sublessee's obligations hereunder are conditioned upon the written consent of Master Lessor. Each party shall use commercially reasonable efforts to obtain such consent, including by promptly signing Master Lessor's commercially reasonable consent form. If Sublessor fails to obtain Master Lessor's consent within forty-five (45) days after execution of this Sublease by Sublessor, then Sublessor or Sublessee may terminate this Sublease by giving the other party written notice thereof prior to the date such consent is received, and Sublessor shall return to Sublessee its payment of the first month's Rent paid by Sublessee pursuant to Paragraph 4 hereof and the Security Deposit.
- 23. <u>Termination; Recapture</u>: Sublessor agrees that it will not enter into any agreement to terminate the Master Lease as it affects the Subleased Premises to the extent provided in Paragraph 21.B. above. Notwithstanding anything to the contrary herein, Sublessee acknowledges that, under the Master Lease, both Master Lessor and Sublessor have certain termination and recapture rights pursuant to Sections 5.2.9, 11.2, 11.4, 12.1 or 14.4 of the Master Lease and Sublessee hereby agrees that if a termination pursuant to such subsections occurs, this Sublease shall terminate and neither Master Lessor nor Sublessor shall have any liability to Sublessee as a result thereof.
- 24. <u>Cleaning</u>: Sublessor shall provide cleaning services to the Subleased Premises as set forth on Exhibit D attached hereto. Sublessee shall pay Sublessor annually, within thirty (30) days of receipt of a bill therefore of the amount by which the cost of such cleaning services to the Subleased Premises exceeds the cost for the for the base year.
- 25. <u>Utilities</u>: Sublessor hereby represents and warrants that there is a submeter measuring the use of electricity in the Subleased Premises. Sublessee shall pay Sublessor annually, within thirty (30) days of receipt of a bill therefore of the amount by which the cost of utilities to the Subleased Premises, as measured

by the submeter, without any added fees, expenses, monitoring or other charges, provided to the Subleased Premises exceeds the cost thereof for the base year.

- Furniture. Fixtures and Equipment: Sublessee shall have the right to use during the Term the office furnishings within the Subleased Premises that are identified on Exhibit C attached hereto (the "FF&E") at no additional cost to Sublessee. The FF&E will be in working order as of the Commencement Date. Sublessor shall remove any furniture and equipment in the Subleased Premises other than the FF&E set forth on Exhibit C prior to the early entry period described in Paragraph 3.B above. Sublessee shall insure the FF&E under the property insurance policy required under the Master Lease, as incorporated herein, and pay all taxes with respect to the FF&E. Sublessee shall maintain the FF&E in good condition and repair, reasonable wear and tear excepted, and shall be responsible for any loss or damage to the same occurring during the Term. Sublessee shall surrender the FF&E to Sublessor upon the termination of this Sublease in in substantially the same condition as exists as of the Commencement Date, reasonable wear and tear excepted. Sublessee shall not remove any of the FF&E from the Subleased Premises. Notwithstanding the foregoing, provided (i) Sublessee has not defaulted under this Sublease and no event has occurred that with the passing of time or the giving of notice, would constitute a default by Sublessee under this Sublease, and (ii) this Sublease has not terminated prior to the Expiration Date, which conditions may be waived by Sublessor in its sole discretion, then upon the Expiration Date, the FF&E shall become the property of Sublessee, and Sublessee shall accept the same in its "AS IS, WHERE IS" condition, without representation or warranty whatsoever
- 27. <u>Parking:</u> Sublessee shall have the right to park in 58 parking spaces in the Parking Facility servicing the Building, on an unreserved basis, as provided in Section 23 of the Master Lease, as incorporated herein.
- 28. <u>Signage:</u> Subject to Master Lessor's and Sublessor's consent, which consent by Sublessor shall not be unreasonably withheld, delayed or conditioned, and subject to the requirements set forth Section 24.8 of the Master Lease, Sublessee shall be entitled to install one (1) identification sign on or near the entry door of the Subleased Premises, and its name in the lobby directory of the Building.
- 29. <u>Consequential Damages</u>, Neither party shall be liable to the other for consequential or punitive damages; provided, however, for avoidance of doubt, the parties acknowledge that damages incurred by Sublessor under the Master Lease are not consequential damages.

IN WITNESS WHEREOF, the parties have executed this Sublease as of the day and year first above written.

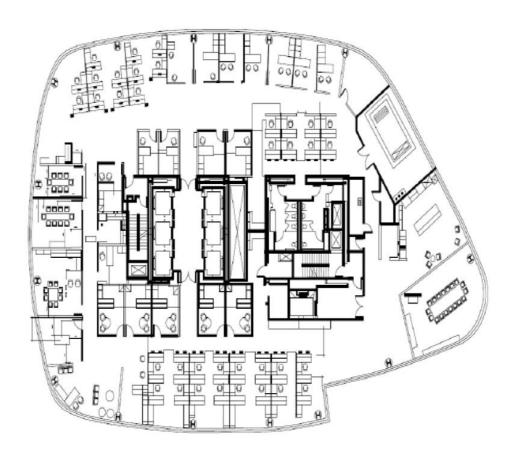
SUBLESSOR:	SUBLESSEE:	
STANDARD BIOTOOLS INC., a Delaware-corporation	FIRST DATABANK, INC., a Missouri corporation	
Ву:	By:	
Name:	Name:	
Its:	Its:	
Address: 2 Tower Place, Suite 2000	Address: 500 E. 96th Street, #500	
South San Francisco, CA 94080	Indianapolis, IN 46240	
Attn: General Counsel	Attn:	
Email: legal@standardbio.com	<del> </del>	

# EXHIBIT A

# MASTER LEASE

# EXHIBIT B

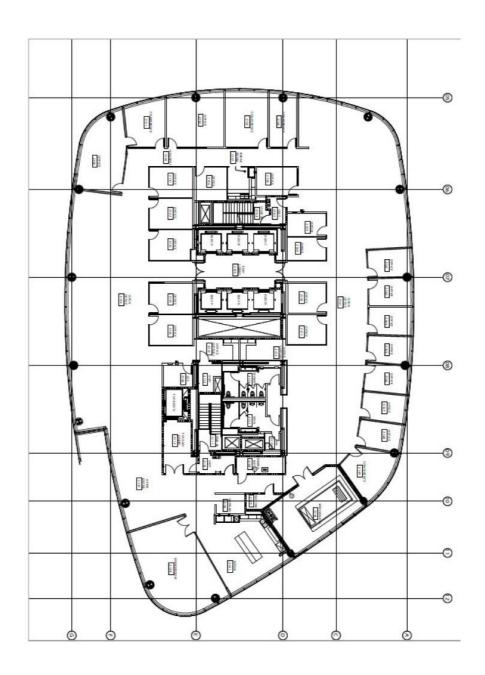
# SUBLEASED PREMISES



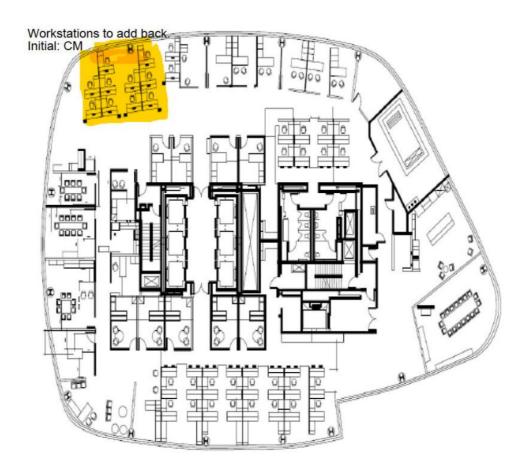
# EXHIBIT C

# FURNITURE

									T	I		$\Box$			$\Box$	$\Box$	_				I			I																		per Offi	÷									
		Sound Room		Room		Supples	1999								ther .									Canfi						N 544 55m						736												211				
Dist Name Familians Inventory	Count Qiy	2238	1341	1117	2014	3111	man	110 2	131 211	2135	3160	2152 33	16 2158	3199	2160 2	183 8	181 218	2365	2766	2067 3	166 217	0 2371	2353 7	184 23	58 2154	2349 E	1 12	8 04	ca ca	67 0	8 CB C	10 CH	(11 (1)	CH	CIN CH	(17)	ESS   ESS	CIR	ai a	2 534	cia	(35 C)	n (27	CIN	C28 E1	io Cit	CHE	O) ()	CH	CIK CH	EM	CH 040
Ext were interes	44		1 8																					4			1	1 1		1 1	3.	1 1	3 3		1 1	1			1 1	1	0	1 1		1	1 1	1 178	1	2 1	10	1 1		4 1
Sured Roces Table	1:	1																T									П			П	П																					
Board Room Chars	- 11	15	1.3																																																	
Board Room Credense	10:	1																									П			П																						
Breakroom Tables	- 1		- 3																									6.1							i i																	
Breakrasen Chains	4		1.6																								T									$\Box$		П			П											
Conference room table Stiell	1		1 3				100	- 3		1														3	ý.			36		8					¥ .		4															
Conference room (able 8e)	1																								-1													П														
Office desks	-16	-					1	.1	1 1				( E)	1		L	1, 3	1	1	1	1 1	1			7	1				8							12										1				1	
Tail (bars	64						1	-1	t t			- 1	. 1	1	2	2	1 1	1	i.	4	1 1	1				-1 1	1	1 1	1 1	1 2	1	1 2	1 1	3	12	1	2 2	x	1 1	- à	3	1 1		4	¥ 3	10	20	a 4	18	1 1	i i	1 1
Perfectal files	- 66		100					1	1 1		1		1	1		L	-		1		1 1	T		- 1	7	1	1	1 1	1 1	1 1	1	1 1	1 1	2	1 3	1	1 1	2	2 1			1	1		1 1			3 1	10		100	
Wardrobe	- 17						1.	1	1 1	1			1	1		1	1 1	1	1.	1	1	1				a																										
DC reand tables								1	1 1	1						1	1 1	1		1				17		1		8.9										П	0													
30" reand sables.	1.						1.																				ш									$\top$		П														
Bow front dook with return and pumheads.	1		2 2								П			$\Box$										1	7	- 0	11									$\Box$		П														
E' high bayksanın	8											$\neg$		2						1				2			$\Box$											$\Box$														
L-shaped glass dock with marshing hutch	1		1 8								1																T						12					П														
(in) gives provience takin	10										1	$\rightarrow$															11											Н														
E' conference room credence	1		8														-							1 4				10							8													30				
Servel chairs	1														$\neg$												$\Box$			$^{\dagger}$						$\Box$		П														
Sher lateral files	- 16		100											1					1							1												$\Box$	10 17													
Grange club chairs	1																										$^{\dagger}$							$\blacksquare$		$\overline{}$		П														
Greg striped club chairs			1								$\Box$			$\Box$													Ħ			$^{+}$								Н														
White coffee table	1	Ü	0.0				100														- 1					-		100		13								П			П											
Conference Chairis	10		1						_		4			$\Box$													$\Box$							$\blacksquare$		$\blacksquare$		Н														
Side Chers	10		19 30				2	2	1 1	2			1			1	2 2	1	2	2	2 2	1						(8)										Н														
Conference table (sc)	1										П				$\neg$									1			11							$\blacksquare$		$\top$		Н														
Conference sable 30's 68"			\$ 8	18			93																			1	11	100										П	6				100								0	20
Palacon conference opinion	1	- 1																									11			+				Н		+		Н														
Wall Maydor, 75"	1	2	3 3																			1 0		0	18	1		103									100		100				100					100				
Wall Montor, 66°	1:											1			-	+						1		1			11			+	++					$\Box$		$\vdash$														
Wall Marker, 62"	1		8 8																		-	6		1									100		98													80				
Wall Manitor, 69"	1							1	1 1				1		-	1		t									11				11					$\Box$		$\Box$														
Wall Manitor, 46"	1		13 6																			1			- 1					3																						
Write Board	14						1	1	1 1	1						1	1 1	. +			1	1				1	11			11	11							П														
Diles Dry frese Reard			1 6																					100	1	1													8													
Findge/Freezer			3	1												-														+								$\Box$														
Course Oven	1		1 0	1																																			2									100				
Mirenee	1.		-									-				+						-					11			11	11							$\Box$														
Caffee Machine	1		1															1																		$\top$			20													
Small refrigerator	15	1								-		_			-	+						+					11				++					1		$\vdash$														
Cups, dishes, silvername	1		1	1						1		-			-			1									1				11				57																	



# $\underline{\text{EXHIBIT C-1}}$ CONFIGURATION OF REINSTALLED WORKSTATIONS



# CERTIFICATION OF THE PRESIDENT AND CHIEF EXECUTIVE OFFICER PURSUANT TO SECURITIES EXCHANGE ACT RULES 13a-14(a) AND 15d-14(a), AS ADOPTED PURSUANT TO SECTION 302 OF THE SARBANES-OXLEY ACT OF 2002

#### I, Michael Egholm, certify that:

- 1. I have reviewed this quarterly report on Form 10-Q of Standard BioTools Inc.;
- 2. Based on my knowledge, this report does not contain any untrue statement of a material fact or omit to state a material fact necessary to make the statements made, in light of the circumstances under which such statements were made, not misleading with respect to the period covered by this report;
- 3. Based on my knowledge, the financial statements, and other financial information included in this report, fairly present in all material respects the financial condition, results of operations and cash flows of the registrant as of, and for, the periods presented in this report;
- 4. The registrant's other certifying officer and I are responsible for establishing and maintaining disclosure controls and procedures (as defined in Exchange Act Rules 13a-15(e) and 15d-15(e)) and internal control over financial reporting (as defined in Exchange Act Rules 13a-15(f) and 15d-15(f)) for the registrant and have:
  - a. Designed such disclosure controls and procedures, or caused such disclosure controls and procedures to be designed under our supervision, to ensure that material information relating to the registrant, including its consolidated subsidiaries, is made known to us by others within those entities, particularly during the period in which this report is being prepared;
  - Designed such internal control over financial reporting, or caused such internal control over financial reporting to be designed under our supervision, to provide reasonable assurance regarding the reliability of financial reporting and the preparation of financial statements for external purposes in accordance with generally accepted accounting principles;
  - c. Evaluated the effectiveness of the registrant's disclosure controls and procedures and presented in this report our conclusions about the effectiveness of the disclosure controls and procedures, as of the end of the period covered by this report based on such evaluation; and
  - d. Disclosed in this report any change in the registrant's internal control over financial reporting that occurred during the registrant's most recent fiscal quarter (the registrant's fourth fiscal quarter in the case of an annual report) that has materially affected, or is reasonably likely to materially affect, the registrant's internal control over financial reporting; and
- 5. The registrant's other certifying officer and I have disclosed, based on our most recent evaluation of internal control over financial reporting, to the registrant's auditors and the audit committee of the registrant's board of directors (or persons performing the equivalent functions):
  - a. All significant deficiencies and material weaknesses in the design or operation of internal control over financial reporting which are reasonably likely to adversely affect the registrant's ability to record, process, summarize and report financial information; and
  - b. Any fraud, whether or not material, that involves management or other employees who have a significant role in the registrant's internal control over financial reporting.

Date: May 9, 2023 By:  $\frac{\text{/s/ Michael Egholm}}{\text{Michael Egholm}}$ 

Michael Egholm President and Chief Executive Officer (Principal Executive Officer)

# CERTIFICATION OF THE CHIEF FINANCIAL OFFICER PURSUANT TO SECURITIES EXCHANGE ACT RULES 13a-14(a) AND 15d-14(a), AS ADOPTED PURSUANT TO SECTION 302 OF THE SARBANES-OXLEY ACT OF 2002

#### I, Vikram Jog, certify that:

- 1. I have reviewed this quarterly report on Form 10-Q of Standard BioTools Inc.;
- 2. Based on my knowledge, this report does not contain any untrue statement of a material fact or omit to state a material fact necessary to make the statements made, in light of the circumstances under which such statements were made, not misleading with respect to the period covered by this report;
- 3. Based on my knowledge, the financial statements, and other financial information included in this report, fairly present in all material respects the financial condition, results of operations and cash flows of the registrant as of, and for, the periods presented in this report;
- 4. The registrant's other certifying officer and I are responsible for establishing and maintaining disclosure controls and procedures (as defined in Exchange Act Rules 13a-15(e) and 15d-15(e)) and internal control over financial reporting (as defined in Exchange Act Rules 13a-15(f) and 15d-15(f)) for the registrant and have:
  - a. Designed such disclosure controls and procedures, or caused such disclosure controls and procedures to be designed under our supervision, to ensure that material information relating to the registrant, including its consolidated subsidiaries, is made known to us by others within those entities, particularly during the period in which this report is being prepared;
  - b. Designed such internal control over financial reporting, or caused such internal control over financial reporting to be designed under our supervision, to provide reasonable assurance regarding the reliability of financial reporting and the preparation of financial statements for external purposes in accordance with generally accepted accounting principles;
  - c. Evaluated the effectiveness of the registrant's disclosure controls and procedures and presented in this report our conclusions about the effectiveness of the disclosure controls and procedures, as of the end of the period covered by this report based on such evaluation; and
  - d. Disclosed in this report any change in the registrant's internal control over financial reporting that occurred during the registrant's most recent fiscal quarter (the registrant's fourth fiscal quarter in the case of an annual report) that has materially affected, or is reasonably likely to materially affect, the registrant's internal control over financial reporting; and

    The registrant's other certifying officer and I have disclosed, based on our most recent evaluation of internal control over financial reporting, to the registrant's auditors and the audit committee of the registrant's board
- of directors (or persons performing the equivalent functions):
  - a. All significant deficiencies and material weaknesses in the design or operation of internal control over financial reporting which are reasonably likely to adversely affect the registrant's ability to record, process, summarize and report financial information; and
  - b. Any fraud, whether or not material, that involves management or other employees who have a significant role in the registrant's internal control over financial reporting.

Date: May 9, 2023 By: /s/ Vikram Jog

Vikram Jog Chief Financial Officer (Principal Financial Officer)

#### CERTIFICATION OF CHIEF EXECUTIVE OFFICER PURSUANT TO 18 U.S.C. SECTION 1350, AS ADOPTED PURSUANT TO SECTION 906 OF THE SARBANES-OXLEY ACT OF 2002

- I, Michael Egholm, the Chief Executive Officer of Standard BioTools Inc. (the "Company"), certify for the purposes of 18 U.S.C. Section 1350, as adopted pursuant to Section 906 of the Sarbanes-Oxley Act of 2002, that, to the best of my knowledge,
  - 1. the Company's Quarterly Report on Form 10-Q for the quarter ended March 31, 2023 (the "Report") fully complies with the requirements of Section 13(a) or 15(d) of the Securities Exchange Act of 1934, as amended; and
  - 2. the information contained in the Report fairly presents, in all material respects, the financial condition and results of operations of the Company.

Date: May 9, 2023 By:

Michael Egholm President and Chief Executive Officer (Principal Executive Officer)

/s/ Michael Egholm

#### CERTIFICATION OF CHIEF FINANCIAL OFFICER PURSUANT TO 18 U.S.C. SECTION 1350, AS ADOPTED PURSUANT TO SECTION 906 OF THE SARBANES-OXLEY ACT OF 2002

- I, Vikram Jog, the Chief Financial Officer of Standard BioTools Inc. (the "Company"), certify for the purposes of 18 U.S.C. Section 1350, as adopted pursuant to Section 906 of the Sarbanes-Oxley Act of 2002, that, to the best of my knowledge,
  - 1. the Company's Quarterly Report on Form 10-Q for the quarter ended March 31, 2023 (the "Report") fully complies with the requirements of Section 13(a) or 15(d) of the Securities Exchange Act of 1934, as amended; and
  - 2. the information contained in the Report fairly presents, in all material respects, the financial condition and results of operations of the Company.

Date: May 9, 2023 By: /s/ Vikram Jog

Vikram Jog Chief Financial Officer (Principal Financial Officer)